



Genetic Diversity of the Symbiotic Fungus *Epichloë festucae* in Naturally Occurring Host Grass Populations

Maria von Cräutlein^{1,2,3*}, Marjo Helander⁴, Helena Korpelainen¹, Päivi Helena Leinonen^{2,3}, Beatriz R. Vázquez de Aldana⁵, Carolyn Anne Young⁶, Iñigo Zabalgogeazcoa⁵ and Kari Saikkonen^{3,7}

¹ Department of Agricultural Sciences, Viikki Plant Science Centre, University of Helsinki, Helsinki, Finland, ² Management and Production of Renewable Resources, Natural Resources Institute Finland (Luke), Helsinki, Finland, ³ Biodiversity Unit, University of Turku, Turku, Finland, ⁴ Department of Biology, University of Turku, Turku, Finland, ⁵ Institute of Natural Resources and Agrobiology of Salamanca, Spanish National Research Council (CSIC), Salamanca, Spain, ⁶ Noble Research Institute, Ardmore, OK, United States, ⁷ Management and Production of Renewable Resources, Natural Resources Institute Finland (Luke), Turku, Finland

OPEN ACCESS

Edited by:

Wilfried Jonkers, Bejo Zaden B.V., Netherlands

Reviewed by:

Lucie Vincenot, Université de Rouen, France Pepijn Wilhelmus Kooij, Universidade Estadual Paulista, Brazil

> *Correspondence: Maria von Cräutlein maria.voncrautlein@helsinki.fi

Specialty section:

This article was submitted to Systems Microbiology, a section of the journal Frontiers in Microbiology

Received: 11 August 2021 Accepted: 29 October 2021 Published: 03 December 2021

Citation:

von Cräutlein M, Helander M, Korpelainen H, Leinonen PH, Vázquez de Aldana BR, Young CA, Zabalgogeazcoa I and Saikkonen K (2021) Genetic Diversity of the Symbiotic Fungus Epichloë festucae in Naturally Occurring Host Grass Populations. Front. Microbiol. 12:756991. doi: 10.3389/fmicb.2021.756991 Epichloë festucae is a common symbiont of the perennial and widely distributed cool season grass, Festuca rubra. The symbiosis is highly integrated involving systemic growth of the fungus throughout above-ground host parts and vertical transmission from plant to its offspring via host seeds. However, the nature of symbiosis is labile ranging from antagonistic to mutualistic depending on prevailing selection pressures. Both the loss of fungus in the maternal host lineage and horizontal transmission through sexual spores within the host population may partly explain the detected variation in symbiosis in wild grass populations. Epichloë species are commonly considered as pathogens when they produce sexual spores and partly castrate their host plant. This is the pathogenic end of the continuum from antagonistic to mutualistic interactions. Here we examined the population genetic structure of *E. festucae* to reveal the gene flow, importance of reproduction modes, and alkaloid potential of the symbiotic fungus in Europe. Epichloë-species are highly dependent on the host in survival and reproduction whilst benefits to the host are largely linked to defensive mutualism attributable to fungalorigin bioactive alkaloids that negatively affect vertebrate and/or invertebrate herbivores. We detected decreased genetic diversity in previously glaciated areas compared to nonglaciated regions during the last glacial maximum period and found three major genetic clusters in *E. festucae* populations: southern, northeastern and northwestern Europe. Sexual reproduction may have a higher role than expected in Spanish E. festucae populations due to the predominance of unique genotypes and presence of both mating types in the region. In contrast, asexual reproduction via host seeds predominates in the Faroe Island and Finland in northern Europe due to the presence of biased matingtype ratios and large dominant genotypes in the E. festucae populations within the region. A substantially larger variation of alkaloid genotypes was observed in the fungal populations than expected, although the variability of the alkaloid genotypes within populations is considerably lower in northern than Spanish populations in southern Europe. E. festucae populations consist of different combinations of alkaloid classes from the gene clusters of ergot alkaloid and indole-terpenes, and from pyrrolopyrazine

1

alkaloid gene. We suggest that the postglacial distribution history of the host grass, prevailing reproduction strategies of *E. festucae*, and local selection pressures likely explain a large part of the genetic variation observed in fungal populations among geographic regions. The identified alkaloid genotypes can be used by turfgrass breeders to improve resistance against herbivores in red fescue varieties and to develop new sustainable cultivars in Europe.

Keywords: alkaloid production, *Epichloë festucae*, *Festuca rubra*, ergot alkaloid, indole-diterpene, pyrrolpyrazine, reproductive modes, genetic population structure

INTRODUCTION

Microbes are ubiquitous and involved in all biogeochemical processes supporting the evolutionary trajectories from the origin of life. Earliest free-living microbes enabled terrestrial life on Earth by producing atmospheric oxygen (Wellman and Strother, 2015), and since then reciprocal adaptations and counter adaptations between microbes and higher organisms have driven adaptive radiation of species (Janzen, 1980; Thompson, 1994, 2005; Saikkonen et al., 2020). As adaptive capacity of microbes is unparalleled, microbes still sustain and organize biodiversity globally. For example, plant symbiotic bacteria and fungi are vital for host plant fitness during the primary succession as well as in hostile and extreme environments (Zilber-Rosenberg and Rosenberg, 2008; Nissinen et al., 2012; Kumar et al., 2017). Many of these symbiotic interactions are mutually beneficial and characterized by evolutionary outcomes such as species-specificity and vertical transmission of the microbial partner from host plant to its offspring, which will in turn select for benign association. However, vertically transmitted microbes could have a greater chance of destabilizing or constraining the symbiosis because it is often associated with the loss of contagious spread and the independent phase of the life cycle. Loss of contagious spread by sexual spores results in genetic host specificity, decreased sexual reproduction and recombination potential, and increased genetic uniformity of the microbe (Frank, 1994, 1996a,b; Nowak et al., 1994; Doebeli and Knowlton, 1998; Herre et al., 1999; Saikkonen et al., 1999, 2004). Thus, interactions between hereditary microbes and plants are context dependent and ranging from antagonistic to mutualistic (Saikkonen et al., 1998, 2010a).

Here we examine the genetic structure of fungal symbiont, *Epichloë festucae* Leuchtmann, Schardl, and Siegel (Clavicipitaceae, Hypocreales, Ascomycota), commonly associated with the widely distributed cool-season perennial grass, *Festuca rubra* L. (Poaceae, subfamily Pooideae) (Dirihan et al., 2016; von Cräutlein et al., 2019). Transmission and reproductive modes of *E. festucae* provide unique opportunities to study how life history traits of the fungal partner may translate into adaptable genetics determining the ecology of symbiotum. A single filamentous *E. festucae* genotype typically forms systemic and asymptomatic association throughout the above ground parts of the host plant, including the developing seeds (Clay and Schardl, 2002; Tadych et al., 2014). In addition to asexual distribution *via* vertical transmission to the seeds,

E. festucae can occasionally spread horizontally by sexual spores within grass populations (Clay and Schardl, 2002). A similar mixed strategy involving both sexual and asexual reproduction is characteristic of numerous haploid fungal symbiotic microorganisms (Milgroom, 1996, 1997). As E. festucae is a heterothallic obligate out-crosser with two different mating types, fertilization requires dispersal of spermatia (male gametes) to an unfertilized fruiting body, a stroma, of opposite mating type vectored by phylogenetically distinct clade of anthomyiid flies (Botanophila ssp.) (Leuchtmann and Michelsen, 2016). This allows sexual crossing and perithecial development on the stroma surface (Bultman and White, 1988; Bultman and Leuchtmann, 2003). The stroma envelops an inflorescence and prevents seed development of the enclosed florets, causing a syndrome known as a choke disease (White et al., 1991; Schardl, 2010; Tadych et al., 2014). A mature stroma bears numerous perithecia with elongated asci, which produce filiform winddispersed haploid ascospores that mediate transmission to new hosts by infecting the host ovule (White, 1988). The choking stromata in F. rubra have been observed only in few flowering stems in Spain (Zabalgogeazcoa et al., 1999), and a stroma is usually formed in few tillers of an individual host resulting in simultaneous asexual and sexual reproduction efforts of the fungus in a grass population (Schardl, 2001). Thus, E. festucae has only limited recombination potential and opportunities of contagious spread linking its fitness tightly to the fitness of the host grass and aligning the coevolution of the interaction toward mutually beneficial cooperation (Clay, 1998; Saikkonen et al., 1998, 2004, 2016). However, empirical evidence has revealed that the interaction between Epichloë-species and their host grass, similarly to all biological interactions, are context dependent and labile but can be mutualistic in some environments (Saikkonen et al., 1998; Cheplick and Faeth, 2009; Decunta et al., 2021).

Epichloë-species are highly dependent on the host grasses whilst the benefits from the interaction remains conditional to the host. In most cases the specific Epichloë species or isolate is either directly or indirectly linked to defensive mutualism attributable to alkaloids (Saikkonen et al., 2006, 2010a; Clay, 2009). Ecological consequences, however, may vary depending on the alkaloid profile of symbiota determined by the genotype of the fungus and prevailing environmental conditions (Morse et al., 2007; Schardl et al., 2012, 2013a; Saikkonen et al., 2013, 2016). The alkaloids providing defense against herbivores fall into four classes - ergot alkaloids, indole-diterpenes, lolines and pyrrolopyrazines as peramine - that differ in deterrence and toxicity to invertebrate

and vertebrate herbivores (Schardl et al., 2012, 2013b,c; Berry et al., 2019). Peramine can deter insects, lolines are insecticidal whereas ergot alkaloids and indole-diterpenes are well known for their toxicity to vertebrate grazers (Clay et al., 1985; Tanaka et al., 2005; Schardl et al., 2006, 2007, 2013b,c; Crawford et al., 2010; Berry et al., 2015; Saikkonen et al., 2016).

In concordance with the reputed context-dependency between hereditary microbes and their host plants, our earlier studies have revealed that the natural populations of F. rubra are formed by structured mosaics of Epichloë-free and Epichloë-symbiotic grass individuals (Zabalgogeazcoa et al., 1999, 2006; Saikkonen et al., 2000; Arroyo Garcia et al., 2002; Wäli et al., 2007; Dirihan et al., 2016; Leinonen et al., 2019; von Cräutlein et al., 2019). In addition to postglacial colonization history of the species and their local coadaptation to prevailing selection forces, highly integrated morphological and life history traits seem to determine the geographic variation in the frequencies of Epichloë-symbiotic grasses. Numerous empirical studies, reviews and meta-analyses have demonstrated that herbivory best explains high Epichloë frequencies in grass populations. We have been sampling and monitoring F. rubra populations in relation to occurrences of E. festucae in Spain, Switzerland, Greenland, Faroe Islands, Iceland, Norway and Finland from south to north during the last 20 years (Dirihan et al., 2016). Herbivory appears to be important force promoting the symbiosis in our study populations in Faroe Islands, Northern Finland and Spain as the highest Epichloë frequencies are subjected to heavy grazing pressure by sheep, reindeer and cattle, respectively. Thus, considerably lower numbers of E. festucae infections has been found in all the other studied regions without the presence of intense herbivory. Yet an unanswered question is whether the distribution of *E. festucae* is primarily determined by herbivory selection operating on the symbiotum rather than the distribution history of the host grass and founder effect, i.e., coincidental distribution history of E. festucae-symbiontic host grasses.

In this study, we examine genetic population structure and importance of reproduction modes, and predict alkaloid production potential of E. festucae across Europe using nuclear microsatellite (SSR) markers as well as mating type and alkaloid gene markers. Nuclear microsatellite markers enable us to make inferences about population structure, gene flow and genetic drift based on the patterns of genetic diversity within and among populations and regions. Moreover, SSR and mating type gene markers provide estimates of recombination potential and reproduction modes (asexual vs. sexual) based on the genotype frequencies, the structure of multilocus genotypes and mating type ratios (Milgroom, 1995). Alkaloid gene markers provide insights into ecological importance of alkaloid production in the studied populations. Accordingly, we predict that geographic variation and population differentiation detected should be structured and resemble each other if E. festucae is primarily spread via host grass seeds and herbivory defines recent and present phenotypic selection on the symbiotum. Furthermore, we hypothesize that genetic diversity should decrease toward the edges of E. festucae range in Europe due to potential genetic drift and strong selection. We also expect to detect the highest genetic diversity near areas that remained ice-free and in glacial refugias during the last glacial maximum period, as detected in the host grass *F. rubra* populations (van Zijll de Jong et al., 2008; von Cräutlein et al., 2019).

MATERIALS AND METHODS

Plant Material, Fungal Isolation, and DNA Extraction

The plants used in this study were originally collected as a part of research examining the occurrence and ecological importance of Epichloë festucae in wild populations of Festuca rubra L. s.l. across Europe in 2011 (Dirihan et al., 2016; Leinonen et al., 2019; von Cräutlein et al., 2019; Saikkonen et al., 2020; Vázquez de Aldana et al., 2020). The initial plants were split and a copy of each individual was maintained in pots with a mixture of peat and sand in the greenhouses at the Ruisalo Botanical Garden of Turku University. Splitting grass plants is a common way of generating identical genetic copies of both the host and the endophyte as the endophyte systemically infects the above ground plant tissue. The initial plants were tested for endophyte infection with methods described in Dirihan et al. (2016). In this study, we focused on three European regions of the host distribution extreme range with the highest occurrence of E. festucae infections (Dirihan et al., 2016). We examined a total of 240 individual Epichloëinfected plants originating from 15 natural populations from six islands in the Faroe Islands (n = 71), from six populations located in two different habitat types, meadows (n = 73) and riverbanks (n = 30), in Finland, and from three populations located in two different habitat types, Mediterranean oak forest (n = 22) and semiarid oak grassland (n = 45), in Spain (n = 66). More detailed information on the plants, occurrence of associated Epichloëfungus and collection sites, including population geographic locations, coordinates, altitudes, habitat features and estimate of grazing intensity, can be found in Table 1, Dirihan et al. (2016); von Cräutlein et al. (2019). The frequencies of Epichloëindividuals in the studied populations ranged from 5% to 81% and the number of individual isolates varied accordingly (Table 1; Dirihan et al., 2016).

Epichloë festucae was isolated from the plants in 2013 and 2014. Three leaves from each tiller were selected from pots and tillers were surface sterilized. A leaf was cut in five segments and inoculated on autoclaved Petri dishes containing 5% potato dextrose agar (PDA). Plates were stored at room temperature until mycelium emerged, after which a small sample of mycelium were transferred to a new PDA plate on a piece of sterilized cellophane. Total genomic DNA was extracted from pure cultures of mycelium growth using the E.Z.N.A Plant DNA Kit (Omega Bio-Tek, Norcross, GA, United States) according to the procedures described in von Cräutlein et al. (2014). The same DNA samples were used for the analyses based on the SSR mating type and alkaloid gene markers.

Genetic Population Structure and Reproduction Modes

Genetic structure and the amount of clonality in the 240 *E. festucae* isolates were investigated using 14 polymorphic SSR markers, which were developed based on the searches for

TABLE 1 Collection sites, habitat features and occurrences of Epichloë festucae in host Festuca rubra populations based on Dirihan et al. (2016), von Cräutlein et al.	
(2019).	

Population code	Geographic site	Population site	Geographic coordinates	Altitude (m a.s.l.)	Habitat	Grazing pressure	Endophyte infection%
FAS1	The Faroe Islands	Mykines	N 62°5′51″ W 7°40′56″	125	Meadow	High (sheep)	68
FAS2	The Faroe Islands	Vidoy	N 62°22′3″ W 6°32′32″	148	Meadow	High (sheep)	44
FAS3	The Faroe Islands	Sandoy	N 61°50′11″ W 6°51′21″	69	Meadow	High (sheep)	21
FAS4	The Faroe Islands	Nolsoy	N 62°1′15″ W 6°41′8″	55	Meadow	High (sheep)	5
FAS5	The Faroe Islands	Vagar	N 62°6′59″ W 7°26′43″	246	Meadow	High (sheep)	25
FAS6	The Faroe Islands	Eysturoy	N 62°17′24″ W 7°2′10″	316	Meadow	High (sheep)	54
MS1K	Finland	Kevo 1	N 69°38′6″ E 27°5′1″	91	Meadow	High (reindeer)	56
MS2K	Finland	Kevo 2	N 69°43′56″ E 27°12′0″	85	Meadow	High (reindeer)	75
KS3	Finland	Kevo 3	N 69°45′32″ E 26°59′19″	107	Meadow	High (reindeer)	50
RBS1	Finland	Kevo 4	N 69°54'36″ E 27°1'48″	73	Riverbank	High (reindeer)	45
RBS2	Finland	Kevo 5	N 69°56′41″ E 26°43′22″	85	Riverbank	High (reindeer)	20
RBS3	Finland	Kevo 6	N 69°56′11″ E 26°27′45″	106	Riverbank	High (reindeer)	23
SPGD	Spain	Garganta de los Infiernos	N 40°12′1″ W 5°45′11″	768	Mediterranean oak forest	Medium (cattle, goat, sheep)	81
SPLV	Spain	Salamanca 1	N 40°56′20″ W 6°7′7″	863	Semiarid oak grassland, dehesas	High (cattle)	67
SPPOR	Spain	Salamanca 2	N 40°58′24″ W 5°57′34″	812	Semiarid oak grassland, dehesas	High (cattle)	59

 \geq 10 mono- and dinucleotide repeats, and for \geq 8 tri-, tetra-, penta-, and hexanucleotide repeats in the unplaced genomic scaffold sequences of E. festucae (for section "Materials and Methods" see von Cräutlein et al., 2014). The forward primers of each SSR primer pair were end-labeled with two different phosphoramidite fluorescent dyes, either HEX or 6-FAM. The samples were analyzed by multiplexing markers (2-4 primer pairs/reaction) with different labels and expected fragment sizes. Allele sizes ranged from 92 to 340 bp depending on the primer pairs (Supplementary Table 1). The details of PCR amplifications are described in von Cräutlein et al. (2014). Each genotyping plate included negative and positive controls and samples from several populations. The PCR products were run on an ABI 3130xl DNA Sequencer using GeneScan 500 ROX Size standard (Applied Biosystems) at the Institute of Biotechnology, University of Helsinki, Finland. Peak Scanner version 1 software were used (Applied Biosystems) to assign the allelic sizes of the amplified fragments. The detailed information on SSR markers, including e.g., names and locations of markers in the E. festucae chromosomes, are described in Supplementary Table 1 and whole SSR data set with host plant IDs in Supplementary Table 2. As E. festucae is haploid, the samples were expected, and did produce one allele per locus. However,

in the rare exception where multiple alleles were observed in at least one SSR locus of Faroe Islands (five isolates), Finland (six isolates), and Spain (six isolates), the samples were not included in the study.

Mating Type and Alkaloid Gene Variation

The genetic loci involved in alkaloid biosynthetic pathways essential for the production of ergot alkaloids (EAS), indolediterpenes (IDT) and lolines (LOL) are complex gene clusters in Epichloë taxa, whereas the pyrrolopyrazine alkaloids (PPZ, previously referred as PER) production is dependent on the alleles of the perA gene (Tanaka et al., 2005; Schardl et al., 2012, 2013b; Berry et al., 2015, 2019). The genes encoding different alkaloid classes have recently been identified (Schardl et al., 2013b) allowing us to predict alkaloid production based on presence or absence of a key alkaloid genes within the pathway (Takach et al., 2012; Schardl et al., 2013b,c; Charlton et al., 2014; Takach and Young, 2014; Berry et al., 2015; Shymanovich et al., 2015; Vikuk et al., 2019). These genes are upregulated in planta (Young et al., 2006, 2015; Chujo and Scott, 2014) and the gene clusters are devoid of known pathway specific regulatory genes, unlike other fungal secondary metabolite clusters that often contain a gene that encodes a regulatory

TABLE 2 Genotype and genetic diversity and indices of association by populations, by regions (in bold) and by genetic groups (Bayesian Analysis of Population Structure, K = 4) based on all the isolates of nuclear microsatellite data set (n = 240) in *Epichloë festucae*.

			Genotype	e diversity			Genetic	divers	ity	Ind	ex of ass	sociation
	No. of isolates	No. of MLG	No. of eMLG	No. of unique MLG	No. of common MLG	P (%)	Ne	Np	uh	I _A	r _d	shared p-Value
SSR												
by populations												
FAS1	18	7	5	4	3	42.9	1.118	0.07	0.086	nt	nt	nt
FAS2	10	7	7	4	4	28.6	1.269	0	0.154	nt	nt	nt
FAS3	10	4	4	1	3	92.9	1.668	0.07	0.427	nt	nt	nt
FAS4	5	2	2	0	2	7.1	1.034	0	0.029	nt	nt	nt
FAS5	9	5	5	1	4	21.4	1.117	0	0.081	nt	nt	nt
FAS6	19	8	5.4	5	3	71.4	1.231	0.29	0.152	nt	nt	nt
Faroe Islands	71	23	22	15	8	100	1.34 (1.69)	0.57	0.197 (0.346)	4.65	0.364	0.001
MS1K	21	4	3	2	2	14.3	1.080	0.07	0.045	nt	nt	nt
MS2K	25	7	3.9	5	2	35.7	1.068	0.14	0.051	nt	nt	nt
KS3	27	8	4.2	4	4	85.7	1.168	0.14	0.128	nt	nt	nt
RBS1	14	5	4.1	1	4	85.7	1.200	0	0.168	nt	nt	nt
RBS2	10	4	4	3	1	21.4	1.065	0.14	0.054	nt	nt	nt
RBS3	6	1	1	0	1	0	1.000	0	0	nt	nt	nt
Finland	103	19	13.4	15	4	92.9	1.11 (1.47)	0.50	0.085 (0.298)	4.08	0.364	0.001
SPGD	22	18	9.1	15	3	100	2.372	1.36	0.473	4.544	0.359	0.001
SPLV	23	23	10	23	0	100	2.963	1.36	0.632	0.967	0.075	0.001
SPPOR	21	20	9.8	19	1	100	2.831	1.00	0.566	1.273	0.100	0.001
Spain	66	61	61	57	4	100	3.75 (3.85)	6.43	0.682 (0.690)	1.05	0.083	0.001
TOTAL	240	103	-	86	17	100	3.33	10.71	0.676	3.43	0.270	0.001
by genetic groups												
Far	69	22	7.9	14	8	71.4	1.22 (1.40)	0.43	0.124 (0.206)	0.329	0.043	0.002
Fin	104	19	4.7	14	5	92.9	1.09 (1.30)	0.79	0.068 (0.204)	0.624	0.065	0.001
Sp1	14	10	10	7	3	35.7	1.41 (1.49)	0.57	0.133 (0.154)	nt	nt	nt
Sp2	53	52	13.9	51	1	100	3.99 (3.98)	5.64	0.688 (0.692)	1.033	0.082	0.001

In brackets are shown the genetic diversity indices (Ne, uh) calculated in clone corrected data set for Faroe Islands (MLG n = 23), Finland (MLG n = 19) and Spain (MLG n = 61) and for genetic groups (BAPS, K = 4). MLG, multilocus genotypes; eMLG, expected MLG based on rarefaction; P%, percentage of polymorphic loci; Ne, average effective numbers of alleles; Np, average numbers of unique alleles; uh, unbiased genetic diversity; I_A and rd: Indices of association: clone corrected data; nt, not tested because of too low number of MLGs for the analysis. Occur only in one region.

function in the form of pathway specific transcription factors (e.g., aflR required for aflatoxin production; Woloshuk et al., 1994).

The presence of selected key genes from the loci for alkaloid production and mating type idiomorphs (genes *mtAC* and *mtBA*) were examined in a total of 198 *E. festucae* isolates originating from six populations in the Faroe Islands (n = 60), six populations in Finland (n = 91) and three populations in Spain (n = 46) (**Table 1**).

A multiplex PCR method was used to determine the mating type (A or B) and key genes present at each alkaloid loci (Charlton et al., 2014). The primers including two additional primers for *IDT* genes (*idtK* and *idtF*) used for mating type and alkaloid gene profiling, expected product sizes and six different multiplex sets are described in Supplementary Material in Charlton et al. (2014). The PCR amplification methods are described in Charlton et al. (2014). PCR products were

analyzed by gel electrophoresis on a 1.5% agarose gel and visualized with ethidium bromide by UV transillumination. The combination of two samples, MS2K-35 and SPGD-31 was positive for all examined alkaloid genes and used as a positive control on each PCR plate. The presence of a nonsense mutation and inframe stop codon in the first exon of *idtF* gene were determined in isolates that contained the IDT genes required for terpendole C or lolitrem B productions. The primers idtF-M-F (5'-GGGCCATCCTATCTTACAC-3') and idtF-M-R (5'-ACGAAGCCTTGAATCCAC-3') were designed based on the *idtF* gene sequences with and without the mutation (GenBank accession numbers: EU530694 and MF464362). The PCR product of each alkaloid gene locus was sequenced using the following methods: the PCR products were separated on a 1.2% agarose gel, extracted from the gel and purified with E.Z.N.A. Gel Extraction Kit (Omega, Bio-Tek). The purified PCR products were submitted to Macrogen Inc., for Sanger sequencing with

both upstream and downstream primers. The obtained sequences were visualized and manually corrected using Chromas version 2.6.5 (2018). The sequence similarity searches were performed in GenBank using BLAST sequence analysis tool (NCBI). All sequences showed the closest match (100% similarity) with *E. festucae* and the alkaloid gene region in question. The sequences were submitted to the European Nucleotide Archive. Accession numbers are available in **Supplementary Table 3** for the positive controls of the alkaloid genes and for the presence or absence of deletion in the *idtF* gene in the set of samples.

The presence or absence of a set of key alkaloid genes within the alkaloid class pathway detected here are described in Charlton et al. (2014). Ergovaline was expected to be produced, if five examined EAS genes (dmaW, easC, easA, cloA, and lpsB) produced PCR bands of the expected size, and chanoclavine was expected if only dmaW and easC were present. Peramine, a pyrrolpyrazine-1-one, was assumed to be produced, if all three markers including perA5', perAT2 and perAR, produced PCR bands, and if the reductase domain (perAR) was absent, then pyrrolpyrazine-1, 4-dione (PPZ-1 diones) were expected (Berry et al., 2019). Ergovaline and peramine chemotypes of some of the F. rubra - E. festucae symbionts in the present study (n = 27) determined by Vázquez de Aldana et al. (2020) were compared with the alkaloid gene profiles obtained in this study to confirm prediction of the alkaloid production. The first stable indole-diterpene intermediate, paspaline, is predicted if *idtG* and *idtQ* are both present. Isolates that can produce early pathway terpendoles, such as terpendoles E and I, also contain a functional *idtF*, and isolates that can produce late pathway terpendoles, such as terpendole C, contain *idtF* and *idtK* in addition to *idtG* and idtQ. Lolitrem B (LTB), the end product of IDT biosynthesis in E. festucae, was predicted to be produced, if in addition to the genes mentioned above also *idtJ* produced a PCR band. The prerequisite of the production of terpendole C and lolitrem B was also that the sequence of *idtF*-gene was functional, without the deletion in the first exon of the gene that causes an inframe stop codon (Young et al., 2009; Shi et al., 2017; Yi et al., 2018). In addition, presence of *idtP* gene was checked from our unpublished data in 109 of the F. rubra - E. festucae combinations in the present study. The host samples used in alkaloid gene, *idtF* mutation and *idtP*-gene detections are provided in Supplementary Table 4. Lolines were predicted to be produced, if examined LOL genes (lolC, lolA, lolO, and lolP) produced PCR bands.

The number of multilocus alkaloid gene genotypes (aMLG) based on the presence (1) or absence (0) of each key alkaloid gene was determined using haploid binary data and multilocus options within populations, across populations within regions and across the whole data set. For the alkaloid gene data set, pairwise PHi_{PT} values were used to estimate population pairwise differentiation levels within regions, two populations, FAS4 and RBS3, were excluded from the analysis, because of low numbers (<5) of isolates per population using the GenAlex version 6.5. (Peakall and Smouse, 2006, 2012).

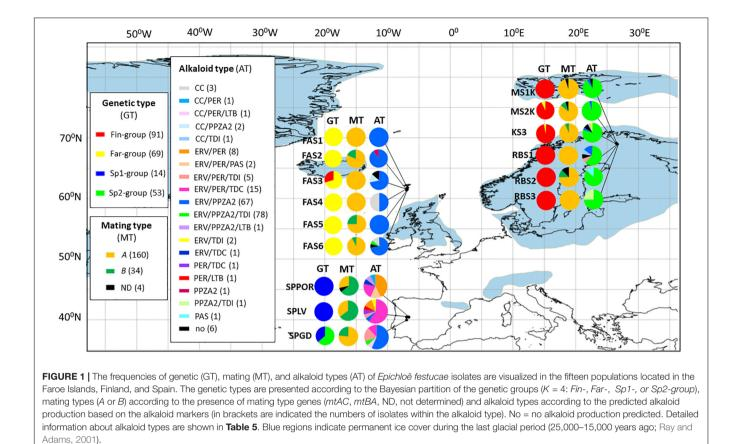
Statistical Analysis of Nuclear Microsatellite Markers

The number of multilocus SSR genotypes (nMLG), the number of expected genotypes based on rarefaction (eMLG) and random association among loci (indices of associations: I_A and r_d ; clone corrected data, 999 permutations) were computed for each population, across Finnish, Faroese and Spanish populations within regions and across the whole data set. Tests of random association among loci were not performed for the Faroese and Finnish populations due to lack of statistical power because of a low sample size after clone correction (Fincham and Day, 1963). Minimum spanning networks (MSN) using Bruvo's distance were computed across all populations (Bruvo et al., 2004). The analyses were computed with R 3.5.1 (R Core Team, 2016) package *poppr* (v2.8.5.; Kamvar et al., 2014).

To study the genetic relationships of isolates, a Bayesian Analysis of Population Structure (BAPS) software, version 6.0, was used by applying a non-spatial mixture clustering analysis at individual level (sampling unit) with linked loci option (Corander and Tang, 2007; Corander et al., 2008) using multilocus SSR data set including all the isolates in order to represent the distribution of allele frequencies in this randomized sample set (n = 240). The partition of optimal K numbers, which refer to number of groups into which the SSR data can be clustered, was conducted by performing 150 iterations of K from 2 to 30, which resulted in the number of genetically diverged clusters in optimal partition to be 15 [log(marginal likelihood) value = -1901.6]. Fixed K model was used, because BAPS identified several small clusters (nine clusters with an average of 2.7 individuals). The number of clusters for the fixed K model was determined based on the uppermost hierarchical levels of genetic structure shown in a UPGMA tree based on the Kullback-Leibler divergence matrix. The individual level mixture clustering analysis with linked option was conducted using the fixed K mode with 150 iterations of K = 4.

Genetic diversity indices of the SSR were calculated with two data sets by using all isolates (n = 240) and using all unique MLGs within regions (n = 103) with haploid data option and are based on the numbers of allele frequencies at each locus. The percentage of polymorphic loci (P%), the average effective numbers of alleles (Ne), the average numbers of unique alleles (Np) and unbiased genetic diversity (uh) estimates were calculated for each locus (n = 14), over the entire sample set (n = 240), over the MLGs (n = 103), for each region (n = 3), for each population (n = 15) and for each genetic group obtained by BAPS analysis (K = 4). A principal coordinate analysis (PCoA) was used to plot the major patterns in SSR data sets based on the whole data set (n = 240) and separately for each region (Faroe, Finland, and Spain) without clone corrections in relation to the genetic similarities of the isolates using pairwise individual-by-individual haploid genetic distance matrixes. Tests for significance were run with 999 random permutations. Analyses were conducted using GenAlex v. 6.5.

A hierarchical analysis of molecular variance (AMOVA; Weir and Cockerham, 1984; Excoffier et al., 1992; Weir, 1996) was used to estimate the degree of differentiation among regions



and populations, and pairwise Fst values were used to estimate population differentiation levels among populations, regions, habitats within region and genetic clusters (K = 4) in SSR data set (n = 240, all isolates included). Moreover, the degree of differentiation among regions were also estimated with the data set with unique MLGs (n = 103). The analysis was conducted using Arlequin software, version 3.5 (Excoffier and Lischer, 2010). The significance of the fixation indices was run with 999 non-parametric permutations.

RESULTS

Population Structure

The Bayesian mixture analysis was conducted using fixed K mode of K = 4 [log (marginal likelihood) value = -2194.4]. At K = 4, the isolates are mainly distributed according to the geographical regions (**Figure 1**). *Fin*-group (n = 104) represents mainly Finnish isolates (n = 101) and three isolates from the Faroe Islands (FAS3). *Far*-group (n = 69) contains mainly Faroese isolates (n = 67) and two isolates from Finnish populations (KS3, RBS1). The Spanish isolates were partitioned in one large and one smaller genetic group. *Sp1*-group includes fourteen isolates from SPGD population. *Sp2*-group (n = 53) represents all isolates from SPGD and one isolate from the Faroe Islands (FAS6).

Consistent with the results of Bayesian mixture analysis, a clear geographic pattern of three groups was detected among all the Finnish, Faroese and Spanish isolates (n = 240) according to the principal coordinate analyses based on pairwise individualby-individual haploid genetic distance matrixes, in which the first and second axes explained 44.5% and 18.6% of the variation, respectively (Figure 2A). In Faroe Islands, three individuals differed from the main group, which was highly mixed with individuals from different populations, the first and second axes explained 35.4% and 16.7.% of the variation, respectively (Figure 2B). In Finland, two individuals differed from the main group, which was also mixed with individuals from different populations, the first and second axes explained 36.2% and 27.7% of the variation, respectively (Figure 2C). In Spain, individuals were distributed in one small and one large group and individuals of the larger groups were moderately mixed, the first and second axes explained 19.3% and 13.2% of the variation, respectively (Figure 2D).

Genetic Diversity and Population Differentiation

Relatively low levels of genetic variation indices and numbers of private alleles were detected in most of the Finnish and Faroese populations, although the levels of genetic variation differed widely among the populations (**Table 2**). In contrast, relatively high levels of genetic variation indices and high numbers of

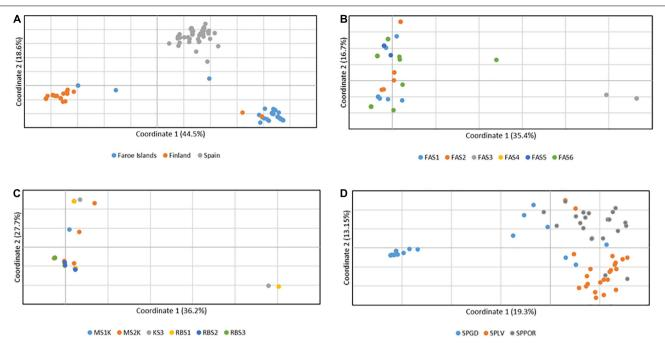


FIGURE 2 The results of principal coordinate analysis (PCoA) based on pairwise individual-by-individual haploid genetic distance matrixes of the nuclear microsatellite data (A) among all the Finnish, Faroese and Spanish *Epichloë festucae* isolates (n = 240), (B) among Faroese isolates (n = 71), (C) among Finnish isolates (n = 103), and (D) among Spanish isolates (n = 66). A clear geographic pattern of three groups corresponds to the genetic groups identified by Bayesian mixture analysis (*Far, Fin*, and *Sp*). The Spanish genetic groups, *Sp1* and *Sp2*, identified by Bayesian mixture analysis, are separated in the PcoA analysis among Spanish isolates.

private alleles were found in all Spanish populations (**Table 2**). Accordingly to the regions, genetic diversity estimates differed between the geographic locations of genetic groups (BAPS clusters) being highest in Spanish *Sp2*-group and clearly lower in *Far*- and *Fin*-groups (**Table 2**).

Overall using all the isolates (n = 240), the AMOVA analysis estimated that 66.6% of the genetic variation occurs among regions, 36.1% within populations and only 7.3% among populations within regions indicating high differentiation among the regions and low differentiation among the populations (**Table 3**). Based on the data set of unique MLGs (n = 103) for the regions, 44% of the genetic variation occurs among populations and 56% within populations (**Table 3**).

In the Faroe Islands (using all the Faroese isolates), most of the variation (73.1%) was detected within populations and moderate levels of genetic differentiation (26.9%) among the six populations (**Table 3**). The population pairwise Fst values varied from 0.004 to 0.447 being on average 0.25 ± 0.14 and significant differentiation levels were found among 67% of the population pairs (p < 0.05; n = 10; **Supplementary Table 5A**).

In Finland (using all the Finnish isolates), majority of the variation (95.5%) was within populations and only low level (4.5%) genetic differentiation was found among the six populations (**Table 3**). No significant differentiation was detected between the populations located in meadow (n = 3) and riverbank (n = 3) habitats (Fst = 0.067, p = 0.175, see **Table 1**). The population pairwise Fst values varied from 0.011 to 0.202 being on average 0.065 \pm 0.060 and 20% of population pairs showed

significant differentiation between populations (p < 0.05; n = 3; **Supplementary Table 5A**).

In Spain (using all the Spanish isolates), most of the variation (73.6%) was detected within populations and moderate level genetic differentiation (26.4%) observed among the three populations (**Table 3**). A significant differentiation was detected between the populations located in Mediterranean forest (SPGD) and dehesa grassland (SPLV and SPPOR) habitats (Fst = 0.295, p < 0.001, see **Table 1**). The population pairwise Fst values are shown in **Supplementary Table 5A**.

Among the genetic groups (K = 4, including all the isolates, n = 240), AMOVA analysis revealed that 75% of the genetic variation is distributed among the genetic groups and 25% within clusters indicating very high genetic differentiation among the groups (**Table 3**). Using the data set of unique MLGs for the region (n = 103), 53.3% of the genetic variation occurs among populations and 46.7% within populations (**Table 3**). The pairwise Fst values of genetic groups are shown in the data sets with all the isolates and with MLGs in **Supplementary Table 5B**.

Reproduction Modes

The clonal structure of the isolates according to populations within regions is visualized in **Figure 3**. In total, 103 fungal multilocus nuclear genotypes (nMLG) were observed in the SSR data set (n = 240) in fifteen populations collected from Spain, the Faroe Islands and Finland (**Table 2**). High frequencies (92.4%) of unique nMLGs and eMLGs occurred in the Spanish populations and only four common genotypes were present in

TABLE 3 | Results of analysis of molecular variance analysis for the whole data set, the geographical regions and genetic groups (Bayesian Analysis of Population Structure, K = 4) calculated separately using all the isolates (n = 240) and using unique MLGs (n = 103) in *Epichloë festucae*.

Origin	d.f.	Sum of Squares	Variance components	Variance (%)	p
Geographical regions, including all isolates					
Whole data set					
Among regions	2	1326.4	4.115	66.6	<0.001
Among populations within regions	12	184.7	0.451	7.3	<0.001
Within populations Faroe Islands	465	749.6	1.612	36.1	<0.001
Among populations	5	49.6	0.388	26.9	<0.001
Within populations Finland	136	143.6	1.056	73.1	<0.001
Among populations	5	7.3	0.027	4.5	0.192
Within populations Spain	200	113.6	0.567	95.5	<0.001
Among populations	2	127.8	1.366	26.4	< 0.001
Within populations	129	492.4	3.817	73.6	< 0.001
Georgaphical regions, including unique MLGs					
Among regions	2	350.6	2.646	44.0	< 0.001
Within populations SSR markers	203	761.7	3.752	56.0	<0.001
Genetic groups, including all isolates					
Among groups	3	1518.9	4.657	74.9	<0.001
Within groups	476	741.8	1.558	25.1	< 0.001
Genetic groups, including unique MLGs					
Among groups	3	486.6	3.532	53.3	< 0.001
Within groups	202	625.8	3.098	46.7	< 0.001

two populations, of which three nMLGs in Mediterranean oak population (SPGD) (**Table 2**). In the Faroe Islands, fifteen (65.2%) nMLGs were unique in the region and eight common nMLGs consist of 78.9% of the isolates (n = 56) located in different Faroese populations, three largest clone sizes are 22,11 and 8 isolates/nMLG. In Finland, fifteen (78.9%) nMLGs were unique in the region and four common nMLGs consist of 85.4% of the isolates (n = 88) located in different Finnish populations, two largest clone sizes are 64 and 19 isolates/nMLG.

The indices of associations (I_A and r_d) were utilized to estimate the relative importance of reproduction types, i.e., either sexual or asexual reproduction predominated in the regions (Kamvar et al., 2014). Significant linkage disequilibrium was estimated in Finland, the Faroe Islands and Spain and separately in each Spanish population suggesting linked loci and predominance of asexual reproduction in all three regions, although indices of association were clearly lower in Spain than in Finland and the Faroe Islands (**Table 2**).

The frequencies of mating types according to the populations and genetic groups (K = 4) are shown in **Figure 1** and **Table 4**. The ratio of mating types A and B was 0.92, therefore the proportions of each mating type are close to equal among populations in Spain. In SPLV and SPPOR populations most of the isolates were of mating type B, whereas most of SPGD isolates were of mating type A. In contrast, majority of the isolates in Finland and the Faroe Islands were of mating type A, although both mating types were present in half of the populations in both Finland and Faroe Islands. Mating type genes were not detected in four of the isolates. Based on the genetic groups (K = 4) Fin-, Far-, and Sp2 -groups shared the mating types A and B, but only mating type A occurred in Sp1-group (**Table 4**).

Alkaloid Genotypes and Predicted Alkaloid Production

The alkaloid gene profiles of different aMLGs with mating types, isolate numbers and predicted and confirmed chemotypes are presented in Table 5 and host information and alkaloid profiles of the E. festucae in Supplementary Table 6. Overall, 38 multilocus alkaloid genotypes (aMLGs) and 20 unique chemotypes were identified among the Spanish, Faroese and Finnish E. festucae isolates based on the seventeen genetic loci or alleles associated to ergot alkaloid (EAS), indole-diterpene (IDT), pyrrolpyrazine (PPZ), and loline (LOL) production (n = 198; Figure 1 and Table 5). Common to all isolates was the absence of genes required for the biosynthesis of lolines. Most of the isolates (94,4%, n = 187) are predicted to produce at least one end product of EAS, PPZ and/or IDT alkaloid class. Most (90.4%, n = 179) of the isolates had all the EAS genes targeted, and thus, they are likely to have a functional EAS pathway and are predicted to produce ergovaline. About one fifth (16.7%, n = 33) of the isolates contained all *PER* markers and they are expected to produce peramine, the pyrrolopyrazine-1-one PPZ-1-ones (Berry et al., 2019). Isolates (75.8%, n = 150) that lack the reductase domain, are predicted to make pyrrolopyrazine-1, 4-diones (PPZA2). Chemotypically determined ergovaline and peramine production in the same F. rubra-E. festucaesymbiosis revealed that 72.7% (n = 11) and 100% (n = 10) of the isolates corresponded with the predicted alkaloid profiles, respectively (Table 5; Vázquez de Aldana et al., 2020). Three isolates contained all functional IDT genes and, thus, they are predicted to produce lolitrem B. The earlier IDT pathway intermediates paspaline, terpendoles I and C are predicted to be produced by 1.5% (*n* = 3), 43.9% (*n* = 87), and 8.6% (*n* = 17) of the isolates, respectively.

The numbers of isolates within the aMLGs differed largely from unique genotypes (one isolate/aMLG) to common genotypes (2-71 isolates/aMLG) (**Table 5**). Most of the aMLGs (81.6%) were only located in one region. Altogether, 31.6%, 36.8%, and 50% of the aMLGs were observed in the Faroe Islands, Finland and Spain, respectively.

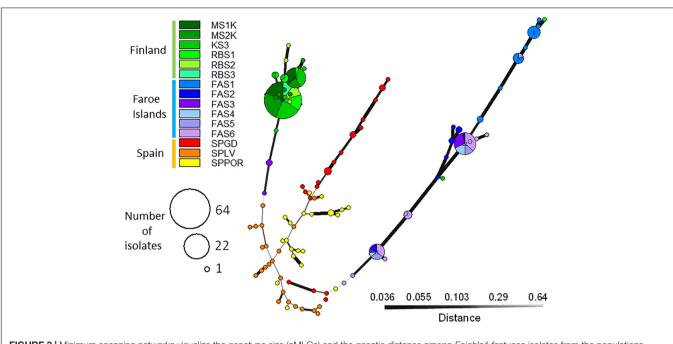


FIGURE 3 | Minimum spanning networks visualize the genotype size (nMLGs) and the genetic distance among *Epichloë festucae* isolates from the populations located in Finland, the Faroe Islands and Spain. Each node represents a unique multilocus genotype and edge widths and shading represents relatedness according to Bruvo's distance, edge length is arbitrary (Kamvar et al., 2014). The largest common nMLG includes 64 Finnish isolates and second largest nMLG 22 Faroese isolates. Single MLGs predominated among Spanish isolates and only three common nMLGs occurred in the region. Faroe Islands: FAS1, FAS2, FAS3, FAS4, FAS5, FAS6; Finland: MS1K, MS2K, KS3, RBS1, RBS2, RBS3; Spain: SPGD, SPLV, SPPOR.

In Spain, 40.4% of the isolates possessed different aMLGs (n = 19) and considerably higher amounts of predicted chemotypes were detected in three Spanish populations compared to northern populations (Figure 1 and Table 5). The observed 13 different chemotypes are predicted to produce different combinations of final products of ergovaline or lolitrem B and their early pathway products and peramine or pyrrolopyrazine-1, 4-diones (Figure 1 and Table 5). All isolates are expected to be toxic to mammals due to presence of all EAS and/or IDT genes, except one isolate (gt-21) (Table 5). In contrast, the frequency of PER and PPZA-2 chemotypes that potentially deter insect feeding differ among the populations. Majority of the SPLV (88.2%) and SPPOR (85.7%) isolates can be expected to produce peramine (PER), which is the case of 37.5% in SPGD isolates (Table 5). However, 62.5% of SPGD isolates are expected to produce pyrrolpyrazine-1, 4 diones (PPZA-2), which is the case of one isolate in both SPLV and SPPOR. The most common aMLG, gt-40 (n = 15), contained about one third (31.9%) of the Spanish isolates and occurred in all populations (SPGD n = 2; SPLV n = 10; SPPOR n = 3) (Table 5). *Gt*-40 was positive for twelve out of thirteen alkaloid markers and is predicted and confirmed to produce ergovaline and peramine and is predicted to produce terpendoles (Table 5). Significant pairwise differentiation levels based on the occurrence of the alkaloid genes were estimated between the Mediterranean oak forest (SPGD) and both dehesa populations SPLV and SPPOR $(Phi_{PT} = 0.150, p = 0.005; Phi_{PT} = 0.101, p = 0.037, respectively),$ but not between the dehesa populations of SPLV and SPPOR $(Phi_{PT} = 0.054, p = 0.106)$ (Supplementary Table 5C).

In the Faroe Islands, one fifth (20%) of the isolates possessed different aMLGs (n = 12). Overall, five unique aMLGs and seven common aMLGs with 91.7% of the fungal isolates were present in the region. Several IDT genes were absent in the Faroese isolates (Table 5). Most (88.3% and 90%) of the isolates are expected to produce ergovaline and pyrrolopyrazine-1, 4diones (PPZA-2), respectively (Figure 1 and Table 5). The most common aMLG, gt-27 (n = 30) was observed in half of the Faroese isolates in five populations and tested positive for seven out of thirteen markers including all EAS genes and lacked perAR marker and all five *IDT* markers (Table 5). Second most common Faroese aMLG, gt-33 (n = 9) contained 15% of Faroese isolates in four populations and tested positive of eight out of thirteen markers including all EAS genes and lacked perAR marker and all IDT genes except idtG (Table 5). No significant pairwise differentiation levels based on the occurrence of the alkaloid genes were detected among the Faroese populations in alkaloid gene variation (p > 0.05) except between FAS1 and FAS5 (0.147, p = 0.039) (Supplementary Table 5C).

In Finland, only 15.4% of the isolates possessed different aMLGs (n = 14). Overall, seven unique and seven common aMLGs with 92.3% of the isolates were detected in the region (**Table 5**). Majority (91.2%, and 87.9%) of the isolates contained all the *EAS* and *IDT* early pathway genes (*idtG*, *idtQ*, *and idtP*) and they are expected to produce ergovaline and/or terpendole I, respectively (**Figure 1** and **Table 5**). Most (91.2%) of the isolates are predicted to make pyrrolopyrazine-1, 4-diones (PPZA-2) and one isolate peramine (gt-38; **Table 5**). The most common aMLG, *gt-39* (n = 70) was found in 76.9% of Finnish isolates

TABLE 4 | Frequencies of mating types *A* and *B* by populations (n = 198), by regions (in bold) and by genetic groups (Bayesian Analysis of Population Structure, n = 188) in *Epichloë festucae* in natural *Festuca rubra* populations.

		Mating	g types		
	No. of isolates	(A) n (%)	(B) n (%)	Ratio A:B	ND ^a n (%)
by population					
FAS1	17	17 (100)	-	-	-
FAS2	11	9 (81.8)	2 (18.2)	4.5	-
FAS3	7	7 (100)	-	-	-
FAS4	2	2 (100)	-	-	-
FAS5	8	6 (75)	2 (25)	3.0	-
FAS6	15	14 (93.3)	1 (6.7)	14.0	-
Faroe Islands	60	55 (91.7)	5 (8.3)	11.0	-
MS1K	20	19 (95)	-	-	1 (5)
MS2K	21	18 (85.7)	2 (9.5)	9	1 (4.8)
KS3	25	23 (92)	2 (8.0)	11.5	-
RBS1	13	13 (100)	-	-	-
RBS2	8	6 (75)	1 (12.5)	6	1 (12.5)
RBS3	4	4 (100)	-	-	-
Finland	91	83 (91.2)	5 (5.5)	28.3	3 (3.3)
SPGD	16	12 (75)	4 (25)	3.3	-
SPLV	17	6 (35.3)	11 (64.7)	0.5	-
SPPOR	14	4 (28.6)	9 (64.3)	0.4	1 (7.1)
Spain	47	22 (46.8)	24 (51.1)	0.9	1 (2.1)
TOTAL	198	160	34	4.7	4
by genetic group					
Far	58	54 (93.1)	4 (6.9)	13.5	-
Fin	84	79 (94)	3 (3.6)	26.3	2 (2.4)
Sp1	9	9 (100)	0	-	-
Sp2	37	12 (32.4)	24 (64.9)	0.5	1 (2.7)
TOTAL	188	154 (81.9)	31 (16.5)	5.0	3 (1.6)

 $^{a}ND = not detected.$

in all six populations (**Table 5**). The *gt-39* was positive for 11 out of 13 markers, lacked *perAR* marker and *idtJ* gene, and had non-functional *idtF* gene (determined from ten isolates of gt-39). Thus, gt-39 is likely to produce ergovaline due to presence of all five detected EAS genes, pyrrolopyrazine-1, 4-diones (PPZA-2) due to presence of *perA5* and *perAT2* markers and the indole-diterpenes pathway intermediate terpendole I due to presence of *idtG*, *idtQ* and *idtP* (**Table 5**). No significant pairwise differentiation based on the occurrence of the alkaloid genes was detected among the Finnish populations (p > 0.05; **Supplementary Table 5C**).

DISCUSSION

Our results suggest that the postglacial colonization history of the host grass, *F. rubra*, and predominance of asexual reproduction in the heritable symbiotic *E. festucae* largely determines its genetic structure in Europe. During the most recent ice age, the Pleistocene Epoch, arctic ice sheet advanced south covering large parts of Eurasia and North America in the Northern Hemisphere.

Of the regions examined in this study, parts of the Iberian peninsula, remained ice-free whereas ice sheet covered much of the Northern Europe. However, some of the grass populations may have survived on sporadic glacial refugia on mountain peaks, nunataks, in the shores of Norway, Kola peninsula and Faroe Islands. Thus, we assume that most genetic variation among and within the examined F. rubra populations is best explained by independent long-distance colonization events and genetic adaptation to the local environment (Bazely et al., 1997; Dirihan et al., 2016; Leinonen et al., 2019; von Cräutlein et al., 2019). Although selection can operate on the fungus and host individually or in concert as a phenotypic unit, in Epichloë-F. rubra interactions only one fungal genotype is transmitted vertically to seed progeny, promoting stable interaction between the fungal genotype and the host lineage. Similarly to the host grass (von Cräutlein et al., 2019), here we identified three larger regional clusters of E. festucae - southern, northeastern, and northwestern European clusters - with genetic diversity reflecting the genetic divergence detected in the host populations. For clarity, we use the same division as in our previous papers describing geographic variation in *Festuca rubra* L. ploidy levels and systemic fungal endophyte frequencies, and the genetic diversity of the host plant (Dirihan et al., 2016; Leinonen et al., 2019; von Cräutlein et al., 2019). Both neutral SSR and adaptive alkaloid gene markers revealed that genetic and genotype diversity of E. festucae was highest in Spain, and markedly lower in the Faroe Islands and Finland. These results support our hypothesis that genetic diversity should be highest in ice age refugia and decrease toward the edges of species range.

Potential Forces Driving Distribution History, Genetic Diversity, and Geographic Differentiation of *Epichloë festucae* Populations

Because the occurrence of the host plant is a prerequisite for the dispersal of associated symbiotic microbes, the genetic diversity of microbe should primarily mirror forces driving the postglacial distribution of the host species and secondarily the microbes, or the host and the microbe in concert as a phenotypic unit. During the last ice age, ending about 20,000 years ago, glaciers extended over much of northern Europe and also over much of Canada and some of the northern United States. Presently, F. rubra has a broad circumarctic-circumboreal distribution due to its great adaptive ability to colonize new pockets of land exposed from the retreating ice sheet during the postglacial distribution history (Inda et al., 2008; Braun et al., 2020). Taxonomically F. rubra is a morphologically variable species complex showing extensive hybridization, polyploidy, as well as phenotypic and genetic variation (Jenkin, 1955; Markgraf-Dannenberg, 1980; Ainscough et al., 1986; Aiken and Fedak, 1992; de la Fuente et al., 2001; Catalan et al., 2004; Catalan, 2006; Soreng et al., 2017). Thus, distinguishing taxonomic entities as species, subspecies and varieties within the complex is challenging (Saikkonen et al., 2019).

Epichloë festucae symbiotic plants can be commonly detected in all three geographic regions examined in this study, but

		No. of is	olates within g	genotype	E	Ergot alk	aloid (EA	S) genes	a	Peran	nine (PER) doı	mains ^a		Indole	-diterpen	es (IDT)	genes ^a			Alkaloid	confirmed ^d
aMLG	MT ratio A:B	Faroe	Finland	Spain	dmaW	easC	easA	cloA	lpsB	perA5	perAT2	perAR	idtG	idtQ	idtP ^b	idtF	idtK	idtJ	Predicted chemotype ^c	ERV	PER ^f
gt-1	В	1			+	-	_	-	+	+	+	_	+	-	nt	-	_	_	PPZA2	nt	nt
gt-2	А	1			+	+	+	+	-	+	+	-	-	-	nt	-	-	-	CC/PPZA2	nt	nt
gt-3	А	1			+	-	-	-	_	-	-	-	+	-	-	-	-	-		nt	nt
gt-4	А	1			+	+	+	+	+	+	+	-	-	-	nt	-	+	-	ERV/PPZA2	nt	nt
gt-5	В	1			-	-	-	-	-	+	+	-	-	-	-	+	+	-	PPZA2	nt	nt
gt-8	А		1		+	+	+	-	+	-	+	-	+	+	nt	ψ^{e}	+	-	CC/TDI	nt	nt
gt-9	В		1		+	+	+	+	+	-	+	-	+	+	+	ψ ^e	+	-	ERV/TDI	nt	nt
gt-10	В		1		-	-	-	-	+	-	+	-	-	-	+	-	-	-		nt	nt
gt-11	А		1		+	+	+	+	-	+	+	-	+	-	nt	+	+	-	CC/PPZA2	nt	nt
gt-12	А		1		+	-	-	+	_	-	+	-	+	-	nt	+	+	-		nt	nt
gt-13	nd		1		+	-	-	-	_	-	+	-	+	-	+	+	+	-	PAS	nt	nt
gt-14	А		1		+	+	+	+	-	+	+	-	+	+	nt	-	-	-	PPZA2/TDI	nt	nt
gt-15	А			1	+	+	-	+	_	+	+	+	+	+	+	+	+	+	CC/PER/LTB	nt	nt
gt-16	В			1	+	+	+	+	+	+	+	+	+	+	+	ψ ^e	+	+	ERV/PER/TDI	no	yes
gt-17	В			1	+	+	+	+	+	+	-	+	+	+	nt	-	-	-	ERV/TDI	nt	nt
gt-18	А			1	+	-	+	-	+	+	+	+	+	+	+	+	+	+	PER/LTB	nt	nt
gt-19	В			1	-	-	-	-	_	+	+	+	+	+	+	+	+	-	PER/TDC	nt	nt
gt-20	В			1	+	+	+	+	+	+	+	+	_	+	+	ψ ^e	+	-	ERV/PER	nt	nt
gt-21	В			1	+	+	+	+	_	+	+	+	-	-	nt	-	-	-	CC/PER	no	yes
gt-22	В			1	+	+	+	+	+	+	-	-	+	+	+	+	+	_	ERV/TDC	nt	nt
gt-23	nd			1	+	+	+	+	+	+	+	+	+	-	-	-	-	-	ERV/PER	nt	nt
gt-24	В			1	+	+	+	+	+	+	+	-	+	+	+	+	+	+	ERV/PPZA2LTB	nt	nt
gt-25	A, nd		2		+	-	-	-	-	-	+	-	+	-	+	-	-	_	PAS	nt	nt
gt-26	3:0	3			+	+	+	-	+	-	+	-	-	-	-	-	-	_	CC	nt	nt
gt-27	32:0	30	2		+	+	+	+	+	+	+	-	-	-	-	-	-	_	ERV/PPZA2	yes	no
gt-28	4:0			4	+	+	+	+	+	+	+	+	-	-	-	-	-	_	ERV/PER	yes	yes
gt-29	7:0	6	1		+	+	+	+	+	+	+	_	_	-	-	+	+	_	ERV/PPZA2	yes	no
gt-30	4:0	4			+	+	+	+	+	+	+	-	-	+	-	-	-	_	ERV/PPZA2	nt	nt
gt-31	2:0			2	+	+	+	+	+	+	+	+	-	+	-	_	_	_	ERV/PER	no	yes
gt-32	2:0	2			+	+	+	+	+	+	+	_	-	+	-	+	+	-	ERV/PPZA2	nt	nt
gt-33	8:4	9		3	+	+	+	+	+	+	+	_	+	-	-	_	_	_	ERV/PPZA2	no	no
gt-34	2:0			2	+	+	+	+	+	+	+	_	+	-	nt	_	+	-	ERV/PPZA2	nt	nt
- gt-35	7:0		2	5	+	+	+	+	+	+	+	_	+	_	nt	+	+	_	ERV/PPZA2	yes	no

TABLE 5 Alkaloid genotypes (aMLGs) of Epichloë festucae in the natural host populations of Festuca rubra in the Faroe Islands, Finland and Spain.

(Continued)

Genetic Diversity of Epichloë festucae

	No. of is(No. of isolates within genotype	enotype	ш	Ergot alkaloid	oid (EAS)	(EAS) genes ^a		Perami	Peramine (PER) domains ^a	ains ^a		Indole-	Indole-diterpenes (IDT) genes ^a	es (IDT)	genes ^a			Alkaloid c	Alkaloid confirmed ^d
aMLG MT ratio Faroe A:B	Faroe	Finland	Spain	dmaW	easC	easA	cloA	Bsd	perA5	perAT2	perAR	idtG	idtQ	idt P ^b	idtF	idtK	idtJ	Predicted chemotype ^c	ERV	PER ^f
gt-36 0:2			0	+	+	+	+	+	+	+	+	+	1	+	+	+	1	ERV/PER/PAS	t	ŧ
gt-37 1:6	-	9		+	+	+	+	+	+	+	I	+	+	+	I	I	I	ERV/PPZA2/TDI	yes	ou
gt-38 1:3	-		Ю	+	+	+	+	+	+	+	+	+	+	+	I	I	I	ERV/PER/TDI	nt	nt
gt-39 70:1		20		+	+	+	+	+	+	+	I	+	+	+	ψ^{θ}	+	I	ERV/PPZA2/TDI	yes	ou
ot-40 4·11						+	+	+	+	+	+	+	+	+	+	+	I	ERV/PER/TDC	yes	yes

the frequencies of symbiotic plants vary among regions, and populations and habitats within regions irrespective of phenotypic and genetic variation of the host (Dirihan et al., 2016; von Cräutlein et al., 2019). The highest overall endophyte frequencies were found in Spain, where 69% of plants harbored E. festucae. In contrast, 36% and 30% of grasses were Epichloë symbiotic in Faroe Islands and northern Finland, respectively (Dirihan et al., 2016). Although the fungus is capable of horizontal transmission by sexual spores, contagious spreading within the host populations and long-distance migration among populations or geographic regions appears to be strongly constrained in the Faroe Islands and Finland where the sexual life cycle appears to be extremely rare (Wäli et al., 2007). The present results support this as mating type representation were skewed toward the presence of MTA. Similar geographic patterns of genetic population structures of F. rubra and E. festucae suggest that the symbiont has primarily migrated with the host (see von Cräutlein et al., 2019). To date, there has been very little focus on mating type frequency. The recent studies have mainly concentrated on the asexual *Epichloë* species and it appears that only one mating type gene occur in most of the studied species, like E. festucae var. lolii (Hettiarachchige et al., 2015). In contrast, mating type gene frequency is found in equilibrium in Epichloë typhina where sexual stage is active (Bushman et al., 2019).

Here we propose that the classic theory of island biogeography (MacArthur and Wilson, 1967) and the geographic mosaic of coevolution (Thompson, 2005) provide a useful framework to understand distribution, and genetic diversity and geographic differentiation of E. festucae populations. Similarly to macroorganisms, a positive species-area relationship has been detected to lead to higher microbial diversity in large and less isolated sampling areas in studies using bacteria diversity in waterfilled treeholes (Bell et al., 2005), foliar fungi in birch trees living in fragmented environments (Helander et al., 2007), ectomycorrhizal fungi on "tree islands" (Peay et al., 2007), and soil bacteria and fungi in land-bridge islands as models (Li et al., 2020). Analogously to the prediction that species diversity should reflect "island" size and isolation, we detected highest genetic and genotype diversity of E. festucae in Spain which can be treated as a "continent" from where potential F. rubra and E. festucae colonists dispersed into Faroe Islands and Fennoscandia. Similarly, the reduction of genetic variation detected in *E. festucae* during the postglacial distribution history appears to be formed by local selection pressures imposing the symbiotum across the examined geographic regions.

In Spain, we found the highest genetic diversity that can be explained by the occurrence of populations near glacial refugia and biodiversity center of fine fescues (Saint Yves, 1930) and occasional sexual reproduction. The two genetically distinct groups of *E. festucae* (*Sp1* and *Sp2*) were distributed unevenly in the examined two habitats. The genetically more diverse *Sp2*-group predominated in Mediterranean savannah-like grasslands, dehesa, located higher in altitudes near Salamanca (populations SPLV and SPPOR). *Sp2*-group was detected also in Mediterranean oak forest (population SPGD) to a lesser extent. In contrast, the genetically less diverse *Sp1*-group was prevalent in Mediterranean oak forest and absent in dehesa. The alkaloid

nt, not tested; nd, not detected.

gene assemblage differed also among the habitat types and larger variation of alkaloid chemotypes occurred in dehesa compared to Mediterranean oak forest. Nearly all examined fungal lineages had the potential to produce ergot alkaloids with known antivertebrate and anti-invertebrate properties as well as peramine or PPZA-2 with anti-invertebrate properties (Ball et al., 1997; Berry et al., 2019; Caradus and Johnson, 2020; Hudson et al., 2021). More than 60% of the fungal isolates from xerophytic forest grasses had genetic potential to produce PPZA-2 and more than 30% of them also terpendoles. Much larger variation of isolates with both anti-vertebrate and -invertebrate properties occurred in dehesa grassland plants and almost all isolates had genetic potential to produce both ergovaline and peramine whereas only two isolates had potential of PPZA-2. Moreover, low genetic differentiation levels between dehesa populations support the similarities in population genetic structure revealed by both SSR and alkaloid markers, as detected in the studies of Arroyo Garcia et al. (2002), Vázquez de Aldana et al. (2010) suggesting adaptation to similar herbivores selection pressures in dehesa habitat. Much lower genetic differentiation was observed among the host grass populations compared to its fungal symbiont populations in Spain, which maybe due the outcrossing of genetically distant host individuals (von Cräutlein et al., 2019). These results suggest that prevailing selection pressures driving distinct prevalence of genetic structures in two different habitats in Spain is operating either on the fungus or fungus-grass genotype combination rather than on the host grass individually, although some variation is observed within dehesa populations (see also Vázquez de Aldana et al., 2010).

In concordance with the presumption that diversity should decrease with the distance to the source regions, some genetic diversity appears to be lost during the colonization of exposed land following retreating ice sheet in North Europe. However, our previous study on the host grass supports the hypothesis that some of the grass individuals may have survived on nunataks in Faroe Islands (Dirihan et al., 2016; von Cräutlein et al., 2019). The present study on E. festucae in the Faroe Islands do not support the same for the symbiotic fungus. Most Faroese isolates fell into locally adapted Far-group, had lost several IDT genes and were predicted to produce the same alkaloids across islands. Only three non-local SSR isolates were detected, two isolates from the Fin-group in FAS3 population and one isolate from Sp2-group in FAS6 population. This suggests that the long-distance codispersal of microbes with their hosts occur but not as efficiently into the region as its host F. rubra which possess a contact zone of various maternal lineages in the Faroe Islands especially since gene flow from the other locations have been found to be more effective in maritime than inland locations as seeds might arrive by floating and by birds (Saikkonen, 2000; Golan and Pringle, 2017; von Cräutlein et al., 2019). The genetic mismatches between the host and the fungal genotypes can affect infection losses of new plant genotypes during the establishment process and consequently reduce the number of novel fungal genotypes in the region (Saikkonen et al., 2010b; von Cräutlein et al., 2019). Thus, relatively large proportions of non-infected F. rubra individuals in Faroese populations may reflect the process of infection losses. In addition, similarly to Spanish populations, the Faroese populations were more differentiated from each other revealed by SSR markers than the Finnish ones, although predominantly two relatively large identical genotypes were present in most of the populations indicating fungal gene flow *via* host seeds among the islands. The observed genetic differentiation of the populations may have been caused by varying selection pressures driving populations in different directions, gene flow from other locations and predominance of vertical transmission of *E. festucae* in mainly clonally dispersing *F. rubra* in Faroe Islands (Harberd, 1961; Heide, 1990; Saikkonen et al., 1998, 2002; Zhang et al., 2010; Leinonen et al., 2019).

In the species northernmost distribution range in subarctic Finland, the examined E. festucae populations present distinct genetic Fin-group with relatively low genetic diversity compared to the Southern Spanish populations. Similarly to its host populations of F. rubra, one large genotype were observed also in the fungal populations indicating longevity and expansion of local host-fungus genotypes (von Cräutlein et al., 2019). F. rubra clones have been detected to be centuries old and occupying large areas (Harberd, 1961) as selection favors the presence of one dominant genotype in a clonal population (Milgroom, 1996). Only two non-local isolates were found in the region, even though relatively high frequencies of non-local host cpDNA haplotypes were observed in the mostly clonal host grass populations (von Cräutlein et al., 2019), which can be due to reproductive differences between the species (Sullivan and Faeth, 2004). Non-local plants can have reduced probability to flower in northern latitudes preventing vertical transmission of non-local E. festucae strains (Leinonen et al., 2019). Moreover, infections can be lost by long-distance seed dispersers during the establishment process because infected plants may have a lower fitness compared to uninfected plants especially in harsh conditions (Leinonen et al., 2019). In contrast to Spanish populations with genetically distinct habitat-specific groups, no differentiation was observed among populations divided in two habitats, meadows and riverbanks, in Finland, which may due to efficient local expansion of dominant host-fungus genotypes.

Alkaloid Production

The alkaloid genotyping has proven to be very powerful to identify potential bioactive alkaloids produced by populations of Epichloë (Takach et al., 2012; Charlton et al., 2014; Young et al., 2014; Shymanovich et al., 2017). Genome sequencing of the first two E. festucae isolates and other related Epichloë species revealed considerable diversity within the genus based on the presence or absence of the alkaloid genes (Schardl et al., 2013a,b,c, 2014; Winter et al., 2018). In the current study, 20 unique chemotypes were predicted from the 198 isolates. These chemotypes ranged from individual alkaloids (e.g., chanoclavine, CC, paspaline, PAS, or the pyrrolopyrazine-1, 4-diones, PZZA-2), to more complex chemotypes representing up to three different classes of alkaloids. Sequencing of genetic loci associated with each alkaloid has revealed repetitive AT-rich transposable elements are associated with alkaloid diversity. In some cases, such as that of the pyrrolopyrazine perA gene, transposable elements have disrupted the gene causing the loss of the reductase domain, which results in production of pyrrolopyrazine-1, 4-diones rather than the

expected peramine (Schardl et al., 2013b,c; Berry et al., 2015, 2019). In addition, the ergot alkaloid and indole-diterpene loci are located in what appears to be unstable AT-rich regions of the genome in the subtelomere region. Interestingly, we observed in each Spanish population one isolate able to produce lolitrem B. To our knowledge, the production of lolitrem B is rarely observed in F. rubra-E. festucae symbiotum and only mentioned in Young et al. (2009). The ergot alkaloid, ergovaline, and the pyrrolopyrazines, peramine and pyrrolopyrazine-1, 4-diones, were most commonly observed within the populations. However, isolates tested for ergovaline and peramine in a previous study (Vázquez de Aldana et al., 2020) did not consistently detect ergovaline when expected. As explanation, the ergovaline pathway has been reported to be silent, with no gene expression observed (Schardl et al., 2013b,c; Charlton et al., 2014; Young et al., 2015). Sequencing this population of E. festucae may provide greater insights into the evolution of these biosynthetic genes. The more limited predicted chemotypes found in Finland and the Faroe Islands versus that of Spain, may be due to selection pressure since the Spanish populations may have an advantage of many different chemotypes.

CONCLUSION

Reproductive strategy of *E. festucae* and mating type distribution likely explain large part of the differences among geographic regions in genetic diversity among the populations within the regions. Low genetic diversity in Finland and Faroe Islands, and lack of differentiation between distinct habitats in Finland, appears to be attributable to the extremely rare production of sexual structures, detectable as symptoms called "choke disease" on the host inflorescences, and dominance of one mating type. For example, we have intensively monitored *F. rubra* populations in northern Finland during the last 20 years but never detected choke disease (Saikkonen et al., 2000, 2010b; Wäli et al., 2007). Furthermore, only a few isolates were heterozygous and/or carrying multiallelic loci suggesting multistrain infections or hybrid origins of the isolates e.g., due to somatic hybridization.

Thus, we assume that postglacial distribution history of the host, founder effect, genetic drift and local adaptation of symbiotum largely explain the detected genetic structure of northern *E. festucae* populations. In contrast, although past studies have detected choke disease in less than 1% of *Epichloë* symbiotic *F. rubra* plants in Spain (Zabalgogeazcoa et al., 1999), the high numbers of unique genotypes and presence of both mating types in the Spanish populations suggests that the recombination may have an important role in shaping the population structure. On the other hand, unique genotypes can be trapped for centuries within very diverse host genotypes and only compatible combinations in the newly recombined

REFERENCES

Aiken, S. G., and Fedak, G. (1992). Cytotaxonomic observations on North American Festuca (Poaceae). *Can. J. Bot.* 70, 1940–1944. seeds have survived. Future studies will reveal whether random distribution, founder effects and genetic drift rather than natural selection explain the detected imbalanced mating type ratio and thereby decreased genetic and chemotypic diversity of *E. festucae* in northern Europe.

DATA AVAILABILITY STATEMENT

The datasets presented in this study can be found in **Supplementary Tables 2, 6**, and the name of the online repository and the accession numbers can be found in **Supplementary Table 3**.

AUTHOR CONTRIBUTIONS

MH and KS designed the collection of the data and performed the sampling. MC, HK, CY, and PL designed the genetic study. MC genotyped the isolates and analyzed the data. CY detected and confirmed the alkaloid profiles. MC and KS wrote the manuscript with contributions by all authors.

FUNDING

This study was supported by the Finnish Academy [Projects No. 137909 (data collection, laboratory analysis) 295976 (manuscript writing)] and by INTERACT (Grant Agreement No. 262693) under the European Community's Seventh Framework Programme (research design, sampling).

ACKNOWLEDGMENTS

We thank Serdar Dirihan, Anne Leino, Jenna Penttilä, and Annika Öhberg for valuable help in laboratory work, Eveliina Karjalainen with statistical analyses, Sanna Olsson for submitting the sequences to the European Nucleotide Archive and Pepijn Kooij and referee who helped improve and clarify this manuscript. The genetic work was conducted in the Department of Agricultural Sciences of University of Helsinki and the SSR genotyping in the Helsinki Institute of Life Science HiLIFE.

SUPPLEMENTARY MATERIAL

The Supplementary Material for this article can be found online at: https://www.frontiersin.org/articles/10.3389/fmicb. 2021.756991/full#supplementary-material

Ainscough, M. M., Barker, C. M., and Stace, C. A. (1986). Natural hybrids between *Festuca* and species of *Vulpia* section *Vulpia*. *Watsonia* 16, 143–151.

Arroyo Garcia, R., Martinez Zapater, J. M., Garcia Criado, B., and Zabalgogeazcoa, I. (2002). Genetic structure of natural populations of the grass endophyte

Epichloë festucae in semiarid grasslands. *Mol. Ecol.* 11, 355–364. doi: 10.1046/ j.0962-1083.2001.01456.x

- Ball, O. J.-P., Miles, C. O., and Prestidge, R. A. (1997). Ergopeptine alkaloids and *Neotyphodium lolii*-mediated resistance in perennial ryegrass against adult *Heteronychus arator* (Coleoptera: scarabaeidae). *J. Econ. Entomol.* 90, 1382– 1391. doi: 10.1093/jee/90.5.1382
- Bazely, D. R., Vicari, M., Emmerich, S., Filip, L., Lin, D., and Inman, A. (1997). Interactions between herbivores and endophyte-infected *Festuca rubra* from the Scottish Islands of St. Kilda, Benbecula and Rum. *J. Appl. Ecol.* 34, 847–860.
- Bell, T., Ager, D., Song, J.-I., Newman, J. A., Thompson, I. P., Lilley, A. K., et al. (2005). Larger islands house more bacterial taxa. *Science* 308:1884. doi: 10.1126/ science.1111318
- Berry, D., Mace, W., Grage, K., Wesche, F., Gore, S., Schardl, C. L., et al. (2019). Efficient nonenzymatic cyclization and domain shuffling drive pyrrolopyrazine diversity from truncated variants of a fungal NRPS. *Proc. Natl. Acad. Sci. U.S.A.* 116, 25614–25623. doi: 10.1073/pnas.1913080116
- Berry, D., Takach, J. E., Schardl, C. L., Charlton, N. D., Scott, B., and Young, C. A. (2015). Disparate independent genetic events disrupt the secondary metabolism gene *perA* in certain symbiotic *Epichloë* species. *Appl. Environ. Microbiol.* 81, 2797–2807. doi: 10.1128/AEM.03721-14
- Braun, R. C., Patton, A. J., Watkins, E., Koch, P., Anderson, N., Bonos, S., et al. (2020). Fine fescues: a review of the species, their improvement, production, establishment, and management. *Crop. Sci.* 60, 1142–1187. doi: 10.1002/csc2. 20122
- Bruvo, R., Michiels, N. K., D'Souza, T. G., and Schulenburg, H. (2004). A simple method for the calculation of microsatellite genotype distances irrespective of ploidy level. *Mol. Ecol.* 13, 2101–2106. doi: 10.1111/j.1365-294X.2004.02209.x
- Bultman, T. L., and Leuchtmann, A. (2003). A test of host specialization by insect vectors as a mechanism for reproductive isolation among entomophilous fungal species. *Oikos* 103, 681–687. doi: 10.1034/j.1600-0706.2003.12631.x
- Bultman, T. L., and White, J. F. (1988). "Pollination" of a fungus by a fly. *Oecologia* 75, 317–319.
- Bushman, B. S., Singh, D., Lamp, R., Young, C. A., Charlton, N. D., Robins, J. G., et al. (2019). Variation among orchardgrass (*Dactylis glomerata*) germplasm for choke prevalence caused by Epichloë typhina. *Plant Dis.* 103, 324–330. doi: 10.1094/PDIS-05-18-0867-RE
- Caradus, J. R., and Johnson, L. J. (2020). Epichloë fungal endophytes—from a biological curiosity in wild grasses to an essential component of resilient high performing ryegrass and fescue pastures. J. Fungi 6:322.
- Catalan, P. (2006). "Phylogeny and evolution of *Festuca* L. and related genera of subtribe Loliinae (Poeae, Poaceae)," in *Plant Genome. Biodiversity and Evolution, Part D*, Vol. 1, eds A. K. Sharma and A. Sharma (Enfield: Science Publishers), 255–303.
- Catalan, P., Torrecilla, P., Rodniguez, J. A. L., and Olmstead, R. G. (2004). Phylogeny of the festucoid grasses of subtribe Loliinae and allies (Poeae, Pooideae) inferred from ITS and trnL-Fsequences. *Mol. Phylogenet. Evol.* 31, 517–541.
- Charlton, N. D., Craven, K. D., Afkhami, M. E., Hall, B. A., Ghimire, S. R., and Young, C. A. (2014). Interspecific hybridization and bioactive alkaloid variation increases diversity in endophytic Epichloë species of *Bromus laevipes. FEMS Microbiol. Ecol.* 90, 276–289. doi: 10.1111/1574-6941. 12393
- Cheplick, G. P., and Faeth, S. H. (2009). The ecology and Evolution of the Grass-Endophyte Symbiosis. Oxford: Oxford University Press.
- Chromas version 2.6.5 (2018). *Chromas version 2.6.5 (Queensland, Q8 Australia)*. South Brisbane: Technelysium Pty Ltd.
- Chujo, T., and Scott, B. (2014). Histone H 3 K 9 and H 3 K 27 methylation regulates fungal alkaloid biosynthesis in a fungal endophyte-plant symbiosis. *Mol. Microbiol.* 92, 413-434. doi: 10.1111/mmi.12567
- Clay, K., Hardy, T. N., and Hammond, A. M. (1985). Fungal endophytes of grasses and their effects on an insect herbivore. *Oecologia* 66, 1–5. doi: 10.1007/ BF00378545
- Clay, K. (1998). Fungal endophytes of grasses: a defensive mutualism between plants and fungi. *Ecology* 69, 10–16. doi: 10.2307/1943155
- Clay, K. (2009). "Defensive mutualism and grass endophytes: still valid after all these years?," in *Defensive Mutualism in Symbiotic Association*, eds M. Torres and J. F. White Jr. (Milton Park: Taylor and Francis Publications), 9–20.

- Clay, K., and Schardl, S. (2002). Evolutionary origins and ecological consequences of endophyte symbiosis with grasses. *Am. Nat.* 160, 99–127. doi: 10.1086/342161
- Corander, J., Marttinen, P., Sirén, J., and Tang, J. (2008). Enhanced Bayesian modelling in BAPS software for learning genetic structures of populations. *BMC Bioinform.* 9:539. doi: 10.1186/1471-2105-9-539
- Corander, J., and Tang, J. (2007). Bayesian analysis of population structure based on linked molecular information. *Math. Biosci.* 205, 19–31.
- Crawford, K., Land, J., and Rudgers, J. (2010). Fungal endophytes of native grasses decrease insect herbivore preference and performance. *Oecologia* 164, 431–444. doi: 10.1007/s00442-010-1685-2
- de la Fuente, V., Ferrero, L. M., and Ortufiez, E. (2001). Chromosome counts in the genus *Festuca* L. section *Festuca* (Poaceae) in the Iberian Peninsula. *Bot. J. Linn. Soc.* 137, 385–398.
- Decunta, F. A., Pérez, L. I., Malinowski, D. P., Molina-Montenegro, M. A., and Gundel, P. E. (2021). A systematic review on the effects of epichloë fungal endophytes on drought tolerance in cool-season grasses. *Front. Plant Sci.* 24:644731. doi: 10.3389/fpls.2021.644731
- Dirihan, S., Helander, M., Väre, H., Gundel, P. E., Garibaldi, L. A., Irisarri, N. G. J., et al. (2016). Geographic variation in *Festuca rubra* L. ploidy levels and systemic fungal endophyte frequencies. *PLoS One* 11:e0166264. doi: 10.1371/journal. pone.0166264
- Doebeli, M., and Knowlton, N. (1998). The evolution of interspecific mutualism. Proc. Natl. Acad. Sci. U.S.A. 95, 8676–8680.
- Excoffier, L., and Lischer, H. E. L. (2010). Arlequin suite ver 3.5: a new series of programs to perform population genetics analyses under Linux and Windows. *Mol. Ecol. Resour.* 10, 564–567.
- Excoffier, L., Smouse, P., and Quattro, J. (1992). Analysis of molecular variance inferred from metric distances among DNA haplotypes: application to human mitochondrial DNA restriction data. *Genetics* 131, 479–491.
- Fincham, J. R. S., and Day, P. R. (1963). *Fungal Genetics*. Oxford: Blackwell Scientific Publications.
- Frank, S. A. (1994). Genetics of mutualism: the evolution of altruism between species. J Theor. Biol. 170, 393–400. doi: 10.1006/jtbi.1994.1200
- Frank, S. A. (1996a). Host control of symbiont transmission: the separation of symbionts into germ and soma. Am. Nat. 148, 1113–1124.
- Frank, S. A. (1996b). Host-symbiont conflict over the mixing of symbiotic lineages. Proc. Biol. Sci. 263, 339–344.
- Golan, J. J., and Pringle, A. (2017). Long-distance dispersal of fungi. Microbiol. Spectrum 5:FUNK-0047-2016.
- Harberd, D. J. (1961). Observations on population structure and longevity of *Festuca rubra* L. New Phytol. 60, 184–206. doi: 10.1111/j.1469-8137.1961. tb06251.x
- Heide, O. M. (1990). Primary and secondary induction requirements for flowering of *Festuca rubra*. *Physiol. Plant* 79, 51–56. doi: 10.1111/j.1399-3054.1990. tb05865.x
- Helander, M., Ahlholm, J., Sieber, T. N., Hinneri, S., and Saikkonen, K. (2007). Fragmented environment affects birch leaf endophytes. *New Phytol.* 175, 547– 553. doi: 10.1111/j.1469-8137.2007.02110.x
- Herre, E. A., Knowlton, N., Mueller, U. G., and Rehner, S. A. (1999). The evolution of mutualism: exploiting the paths between conflict and cooperation. *Trends Ecol. Evol.* 14, 49–53. doi: 10.1016/SO169-5347(98)01529-8
- Hettiarachchige, I. K., Ekanayake, P. N., and Mann, R. C. (2015). Phylogenomics of asexual *Epichloë* fungal endophytes forming associations with perennial ryegrass. *BMC Evol. Biol.* 15:72. doi: 10.1186/s12862-015-0349-6
- Hudson, D., Mace, W., Popay, A., Jensen, J., McKenzie, C., Cameron, C., et al. (2021). Genetic Manipulation of the ergot alkaloid pathway in *Epichloë festucae* var. *lolii* and its effect on black beetle feeding deterrence. *Toxins* 13:76. doi: 10.3390/toxins13020076
- Inda, L. A., Segarra-Moragues, J. G., Müller, J., Peterson, P. M., and Catalán, P. (2008). Dated historical biogeography of the temperate Loliinae (Poaceae, Pooideae) grasses in the northern and southern hemi- spheres. *Mol. Phylogenet. Evol.* 46, 932–957. doi: 10.1016/j.ympev.2007.11.022
- Janzen, D. H. (1980). When is it coevolution? *Evolution* 34, 611–612. doi: 10.1111/j.1558-5646.1980.tb04849.x
- Jenkin, T. J. (1955). Interspecific and intergeneric hybrids in herbage grasses, XV. The breeding affinities of *Festuca rubra. J. Genet.* 53, 125–130.

- Kamvar, Z. N., Tabima, J. F., and Grünwald, N. J. (2014). Poppr: an R package for genetic analysis of populations with clonal, partially clonal, and/or sexual reproduction. *PeerJ* 2:e281. doi: 10.7717/peerj.281
- Kumar, M., Brader, G., Sessitsch, A., Mäki, A., van Elsas, J. D., Nissinen, R. (2017). Plants assemble species specific bacterial communities from common core taxa in three arcto-alpine climate zones. *Front. Microbiol.* 8:12. doi: 10.3389/fmicb. 2017.00012
- Leinonen, P. H., Helander, M., Vázquez de Aldana, B. R., Zabalgogeazcoa, I., and Saikkonen, K. (2019). Local adaptation in natural European host grass populations with asymmetric symbiosis. *PLoS One* 14:e0215510.
- Leuchtmann, A., and Michelsen, V. (2016). Biology and evolution of the *Epichloë*associated *Botanophila* species found in Europe (Diptera: anthomyiidae). *Insect Syst. Evol.* 47, 1–14. doi: 10.1163/1876312X-56052130
- Li, Sp, Wang, P., Chen, Y., Wilson, M. C., Yang, X., Ma, C., et al. (2020). Island biogeography of soil bacteria and fungi: similar patterns, but different mechanisms. *ISME J.* 14, 1886–1896. doi: 10.1038/s41396-020-0657-8
- MacArthur, R. H., and Wilson, E. O. (1967). *The Theory of Island Biogeography*. Princeton, NJ: Princeton University Press.
- Markgraf-Dannenberg, I. (1980). "Gen. Festuca," in Flora Europaea, Vol. 5, eds T. G. Tutin, V. H. Heywood, N. A. Burges, D. M. Moore, and D. H. Valentine (London: Cambridge University Press), 125–153.
- Milgroom, M. G. (1995). "Analysis of population structure in fungal plant pathogens," in *Disease Analysis Through Genetics and Biotechnology*, eds J. F. Leslie and R. A. Frederiksen (Ames: Iowa State Univ. Press), 213–229.
- Milgroom, M. G. (1996). Recombination and the multilocus structure of fungal populations. Annu. Rev. Phytopathol. 34, 457–477.
- Milgroom, M. G. (1997). Genetic variation and the application of genetic markers for studying plant pathogen populations. *J. Plant Pathol.* 79, 1–13.
- Morse, L., Day, T. A., and Faeth, S. H. (2007). *Neotyphodium* interactions with a wild grass are driven mainly by endophyte haplotype. *Funct. Ecol.* 21, 813–822. doi: 10.1111/j.1365-2435.2007.01285.x
- Nissinen, R. M., Männistö, M. K., and van Elsas, J. D. (2012). Endophytic bacterial communities in three arctic plants from low arctic fell tundra are cold-adapted and host-plant specific. *FEMS Microbiol. Ecol.* 82, 510–522. doi: 10.1111/j.1574-6941.2012.01464.x
- Nowak, M. A., Bonhoeffer, S., and May, R. M. (1994). Spatial games and the maintenance of cooperation. *Proc. Natl. Acad. Sci. U.S.A.* 91, 4877–4881. doi: 10.1073/pnas.91.11.4877
- Peakall, R., and Smouse, P. E. (2006). GENALEX 6: genetic analysis in Excel. Population genetic software for teaching and research. *Mol. Ecol. Notes* 6, 288–295.
- Peakall, R., and Smouse, P. E. (2012). GenAlEx 6.5: genetic analysis in Excel. Population genetic software for teaching and research an update. *Bioinformatics* 28, 2537–2539.
- Peay, K. G., Burns, T. D., Kennedy, P. G., Bergemann, S. E., and Garbelotto, M. (2007). A strong species-area relationship for eukaryotic soil microbes: island size matters for ectomycorrhizal fungi. *Ecol. Lett.* 10, 470–480. doi: 10.1111/j. 1461-0248.2007.01035.x
- Ray, N., and Adams, J. M. (2001). A GIS-based vegetation map of the world at the last glacial maximum (25,000-15,000 BP). *Internet Archaeol.* 11. doi: 10.11141/ ia.11.2
- R Core Team (2016). R: A Language and Environment for Statistical Computing. Vienna: R Foundation for Statistical Computing.
- Saikkonen, K. (2000). Kentucky 31, far from home. Science 287:1887. doi: 10.1126/ science.287.5460.1885q
- Saikkonen, K., Ahlholm, J., Helander, M., Lehtimäki, S., and Niemeläinen, O. (2000). Endophytic fungi in wild and cultivated grasses in Finland. *Ecography* 23, 346–352. doi: 10.1111/j.1600-0587.2000.tb00292.x
- Saikkonen, K., Ahonen-Jonnarth, U., Markkola, A. M., Helander, M., Tuomi, J., Roitto, M., et al. (1999). Defoliation and mycorrhizal symbiosis: a functional balance between carbon sources and belowground sinks. *Ecol. Lett.* 2, 19–26. doi: 10.1046/j.1461-0248.1999.2 1042.x
- Saikkonen, K., Dirihan, S., Väre, H., Saloniemi, I., von Cräutlein, M., Leinonen, P. H., et al. (2019). Phenotypic and genetic variation in natural populations of *Festuca rubra* s. l. in Europe. *Plant Ecol. Divers* 12, 441–456. doi: 10.1080/ 17550874.2019.1654551

- Saikkonen, K., Faeth, S. H., Helander, M., and Sullivan, T. J. (1998). Fungal endophytes: a continuum of interactions with host plants. *Annu. Rev. Ecol. S.* 29, 319–343. doi: 10.1146/annurev.ecolsys.2 9.1.319
- Saikkonen, K., Gundel, P. E., and Helander, M. (2013). Chemical ecology mediated by fungal endophytes in grasses. J. Chem. Ecol. 39, 962–968. doi: 10.1007/ s10886-013-0310-3
- Saikkonen, K., Ion, D., and Gyllenberg, M. (2002). The persistence of vertically transmitted fungi in grass metapopulations. *Proc. Biol. Sci.* 269, 1397–1403. doi: 10.1098/rspb.2002.2006
- Saikkonen, K., Lehtonen, P., Helander, M., Koricheva, J., and Faeth, S. H. (2006). Model systems in ecology: dissecting the endophyte-grass literature. *Trends Plant Sci.* 11, 428–433. doi: 10.1016/j.tplants.2006.07.001
- Saikkonen, K., Nissinen, R., and Helander, M. (2020). Toward comprehensive plant microbiome research. Front. Ecol. Evol. 8:61. doi: 10.3389/fevo.2020.00061
- Saikkonen, K., Saari, S., and Helander, M. (2010a). Defensive mutualism between plants and endophytic fungi? *Fung. Div.* 41, 101–113. doi: 10.1007/s13225-010-0023-7
- Saikkonen, K., Wäli, P. R., and Helander, M. (2010b). Genetic compatibility determines endophyte-grass combinations. *PLoS One* 5:e11395. doi: 10.1371/ journal.pone.0011395
- Saikkonen, K., Wäli, P., Helander, M., and Faeth, S. H. (2004). Evolution of endophyte -plant symbioses. *Trends Plant Sci.* 9, 275–280. doi: 10.1016/j. tplants.2004.04.005
- Shi, C., An, S., Yao, Z., Young, C. A., Panaccione, D. G., Lee, S. T., et al. (2017). Toxin-producing Epichloë bromicola strains symbiotic with the forage grass Elymus dahuricus in China. *Mycologia* 109, 847–859. doi: 10.1080/00275514. 2018.1426941
- Saikkonen, K., Young, C. A., Helander, M., and Schardl, C. L. (2016). Endophytic Epichloë species and their grass hosts: from evolution to applications. *Plant Mol. Biol.* 90, 665–675. doi: 10.1007/s11103-015-0399-6
- Saint Yves, A. (1930). Aperçu sur la distribution géographique des Festuca (Subgen. Eu-Festuca). *Candollea* 4, 146–165.
- Schardl, C. L. (2001). Epichloë festucae and related mutualistic symbionts of grasses. Fungal Genet. Biol. 33, 69–82. doi: 10.1006/fgbi.2001.1275
- Schardl, C. L. (2010). The Epichloë, symbionts of the grass subfamily Poöideae. Ann. Missouri Bot. Gard. 97, 646–665. doi: 10.3417/2009144
- Schardl, C. L., Florea, S., Pan, J., Nagabhyru, P., Bec, S., and Calie, P. J. (2013a). The epichloae: alkaloid diversity and roles in symbiosis with grasses. *Curr. Opin. Plant Biol.* 16, 480–488. doi: 10.1016/j.pbi.2013.06.012
- Schardl, C. L., Young, C. A., Hesse, U., Amyotte, S. G., Andreeva, K., Calie, P. J., et al. (2013b). Plant-symbiotic fungi as chemical engineers: multi-genome analysis of the Clavicipitaceae reveals dynamics of alkaloid loci. *PLoS Genet.* 9:e1003323. doi: 10.1371/journal.pgen.1003323
- Schardl, C. L., Young, C. A., Pan, J., Florea, S., Takach, J. E., Panaccione, D. G., et al. (2013c). Currencies of mutualisms: sources of alkaloid genes in vertically transmitted epichloae. *Toxins* 5, 1064–1088. doi: 10.3390/toxins5061064
- Schardl, C. L., Young, C. A., Moore, N., Krom, N., Dupont, P. Y., Pan, J., et al. (2014). Genomes of plant-associated Clavicipitaceae. Adv. Bot. Res. 1, 291–327.
- Schardl, C. L., Grossman, R. B., Nagabhyru, P., Faulkner, J. R., and Mallik, U. P. (2007). Loline alkaloids: currencies of mutualism. *Phytochemistry* 68, 980–996. doi: 10.1016/j.phytochem.2007.01.010
- Schardl, C. L., Panaccione, D. G., and Tudzynski, P. (2006). Ergot alkaloids–biology and molecular biology. *Alkaloids Chem. Biol.* 63, 45–86. doi: 10.1016/S1099-4831(06)63002-2
- Schardl, C. L., Young, C. A., Faulkner, J. R., Florea, S., and Pan, J. (2012). Chemotypic diversity of epichloae, fungal symbionts of grasses. *Fungal Ecol.* 5, 331–344. doi: 10.1016/j.funeco.2011.04.005
- Shymanovich, T., Charlton, N. D., Musso, A. M., Scheerer, J., Cech, N. B., Faeth, S. H., et al. (2017). Interspecific and intraspecific hybrid Epichloë species symbiotic with the North American native grass Poa alsodes. *Mycologia* 109, 459–474. doi: 10.1080/00275514.2017.1340779
- Shymanovich, T., Saari, S., Lovin, M. E., Jarmusch, A. K., Jarmusch, S. A., Musso, A. M., et al. (2015). Alkaloid variation among epichloid endophytes of sleepygrass (*Achnatherum robustum*) and consequences for resistance to insect herbivores. *J. Chem. Ecol.* 41, 93–104. doi: 10.1007/s10886-014-0534-x

- Soreng, R. J., Peterson, P. M., Romaschenko, K., Davidse, G., Zuloaga, F. O., Judziewicz, E. J., et al. (2017). A worldwide phylogenetic classification of the Poaceae (Gramineae). J. Syst. Evol. 53, 117–137. doi: 10.1111/jse.12262
- Sullivan, T. J., and Faeth, H. (2004). Gene flow in the endophyte *Neotyphodium* and implications for coevolution with *Festuca arizonica*. *Mol. Ecol.* 13, 649–656. doi: 10.1046/j.1365-294X.2004.02091.x
- Tadych, M., Bergen, M. S., and White, J. F. Jr. (2014). *Epichloë* spp. associated with grasses: new insights on life cycles, dissemination and evolution. *Mycologia* 106, 181–201. doi: 10.3852/106.2.181
- Takach, J. E., Mittal, S., Swoboda, G. A., Bright, S. K., Trammell, M. A., Hopkins, A. A., et al. (2012). Genotypic and chemotypic diversity of Neotyphodium endophytes in tall fescue from Greece. *Appl. Environ. Microbiol.* 78, 5501–5510. doi: 10.1128/AEM.01084-12
- Takach, J. E., and Young, C. A. (2014). Alkaloid genotype diversity of tall fescue endophytes. Crop Sci. 54, 667–678. doi: 10.2135/cropsci2013.06.0423
- Tanaka, A., Tapper, B. A., Popay, A., Parker, E. J., and Scott, B. (2005). A symbiosis expressed non-ribosomal peptide synthetase from a mutualistic fungal endophyte of perennial ryegrass confers protection to the symbiotum from insect herbivory. *Mol. Microbiol.* 57, 1036–1050. doi: 10.1111/j.1365-2958. 2005.04747.x
- Thompson, J. N. (1994). *The Coevolutionary Process*. Chicago: University of Chicago Press.
- Thompson, J. N. (2005). *The Geographic Mosaic of Coevolution*. Chicago: University of Chicago Press.
- van Zijll de Jong, E., Dobrowolski, M. P., Bannan, N. R., Stewart, A. V., Smith, K. F., Spangenberg, G. C., et al. (2008). Global genetic diversity of the perennial ryegrass fungal endophyte *Neotyphodium lolii. Crop. Sci.* 48, 1487–1501. doi: 10.2135/cropsci2007.11.0641
- Vázquez de Aldana, B. R., Leinonen, P., Zabalgogeazcoa, I., Helander, M., and Saikkonen, K. (2020). Variation and plasticity in Epichloë alkaloid content of *Festuca rubra* across Europe. *Fungal Ecol.* 47:100942. doi: 10.1016/j.funeco. 2020.100942
- Vázquez de Aldana, B. R., Zabalgogeazcoa, I., Rubio, de Casas, R., García-Ciudad, A., and García-Criado, B. (2010). Relationships between the genetic distance of *Epichloë festucae* isolates and the ergovaline and peramine contents of their *Festuca rubra* hosts. *Ann. Appl. Biol.* 156, 51–61. doi: 10.1111/j.1744-7348.2009. 00360.x
- Vikuk, V., Young, C. A., Lee, S. T., Nagabhyru, P., Krischke, M., Mueller, M. J., et al. (2019). Infection rates and alkaloid patterns of different grass species with systemic Epichloë endophytes. *Appl. Environ. Microbiol.* 85, e465–e419. doi: 10.1128/AEM.00465-19
- von Cräutlein, M., Korpelainen, H., Helander, M., Öhberg, A., and Saikkonen, K. (2014). Development and characterization of nuclear microsatellite markers in the endophytic fungus *Epichloë festucae* (Clavipitaceae). *Appl. Plant Sci.* 2:1400093. doi: 10.3732/apps.1400093
- von Cräutlein, M., Leinonen, P. H., Korpelainen, H., Helander, M., Väre, H., and Saikkonen, K. (2019). Postglacial colonization history reflects in the genetic structure of natural populations of *Festuca rubra* in Europe. *Ecol. Evol.* 9, 3661–3674. doi: 10.1002/ece3.4997
- Wäli, P. R., Ahlholm, J. U., Helander, M., and Saikkonen, K. (2007). Occurrence and genetic structure of the systemic grass endophyte *Epichloë festucae* in fine fescue populations. *Microb. Ecol.* 53, 20–29. doi: 10.1007/s00248-006-9076-2
- Weir, B. S. (1996). Genetic Data Analysis II: Methods for Discrete Population Genetic Data. Massachusetts: Sinauer Associates, Inc. Publishers Sunderland.
- Weir, B. S., and Cockerham, C. C. (1984). Estimating F-statistics for the analysis of population structure. *Evolution* 38, 1358–1370.
- Wellman, C. H., and Strother, P. K. (2015). The terrestrial biota prior to the origin of land plants (embryophytes): a review of the evidence. *Palaeontology* 58, 601–627. doi: 10.1111/pala.12172
- White, J. F. Jr. (1988). Endophte-host associaions in forage grasses. XIX A proposal concerning origin and evolution. *Mycologia* 80, 442–446. doi: 10.1080/ 00275514.1988.12025565
- White, J. F. Jr., Morrow, A. C., Morgan-Jones, G., and Chambless, D. A. (1991). Endophyte-host associations in forage grasses XIV. Primary stromata

formation and seed transmission in *Epichloë typhina*: developmental and regulatory aspects. *Mycologia* 83, 72–81. doi: 10.1080/00275514.1991.12025979

- Winter, D. J., Ganley, A. R. D., Young, C. A., Liachko, I., Schardl, C. L., Dupont, P.-Y., et al. (2018). Repeat elements organise 3D genome structure and mediate transcription in the filamentous fungus *Epichloë festucae*. *PLoS Genet*. 14:e1007467. doi: 10.1371/journal.pgen.1007467
- Woloshuk, C. P., Foutz, K. R., Brewer, J. F., Bhatnagar, D., Cleveland, T. E., and Payne, G. (1994). Molecular characterization of aflR, a regulatory locus for aflatoxin biosynthesis. *Appl. Environ. Microbiol.* 60, 2408–2414.
- Yi, M., Hendricks, W. Q., Kaste, J., Charlton, N. D., Nagabhyru, P., Panaccione, D. G., et al. (2018). Molecular identification and characterization of endophytes from uncultivated barley. *Mycologia* 110, 453–472. doi: 10.1080/00275514.2018. 1464818
- Young, C. A., Charlton, N. D., Takach, J. E., Swoboda, G. A., Trammell, M. A., Huhman, D. V., et al. (2014). Characterization of *Epichloë coenophiala* within the US: are all tall fescue endophytes created equal? *Front. Chem.* 2:95. doi: 10.3389/fchem.2014.00095
- Young, C. A., Felitti, S., Shields, K., Spangenberg, G., Johnson, R. D., Bryan, G. T., et al. (2006). A complex gene cluster for indole-diterpene biosynthesis in the grass endophyte Neotyphodium lolii. *Fungal Genet. Biol.* 43, 679–693. doi: 10.1016/j.fgb.2006.04.004
- Young, C. A., Schardl, C. L., Panaccione, D. G., Florea, S., Takach, J. E., Charlton, N. D., et al. (2015). Genetics, genomics and evolution of ergot alkaloid diversity. *Toxins* 7, 1273–1302. doi: 10.3390/toxins7041273
- Young, C. A., Tapper, B. A., May, K., Moon, C. D., Schardl, C. L., and Scott, B. (2009). Indole-diterpene biosynthetic capability of *Epichloë* endophytes as predicted by ltm gene analysis. *Appl. Environ. Microbiol.* 75, 2200–2211. doi: 10.1128/AEM.00953-08
- Zabalgogeazcoa, I., Romo, M., Keck, E., Vázquez De Aldana, B. R., García Ciudad, A., and García Criado, B. (2006). The infection of *Festuca rubra* subsp. *pruinosa* by *Epichloë festucae*. *Grass Forage Sci.* 61, 71–76. doi: 10.1111/j.1365-2494.2006. 00509.x
- Zabalgogeazcoa, I., Vázquez de Aldana, B. R., García Criado, B., and García Ciudad, A. (1999). The infection of *Festuca rubra* by the fungal endophyte *Epichloë festucae* in Mediterranean permanent grasslands. *Grass Forage Sci.* 54, 91–95. doi: 10.1046/j.1365-2494.1999.00155.x
- Zhang, X., Ren, A., Ci, H., and Gao, Y. (2010). Genetic diversity and structure of *Neotyphodium* species and their host *Achnatherum sibiricum* in a natural grass-endophyte system. *Microb. Ecol.* 59, 744–756. doi: 10.1007/s00248-010-9652-3
- Zilber-Rosenberg, I., and Rosenberg, E. (2008). Role of microorganisms in the evolution of animals and plants: the hologenome theory of evolution. *FEMS Microbiol. Rev.* 32, 723–735. doi: 10.1111/j.1574-6976.2008.00123.x

Conflict of Interest: CY was employed by the Noble Research Institute, LLC, United States.

The remaining authors declare that the research was conducted in the absence of any commercial or financial relationships that could be construed as a potential conflict of interest.

Publisher's Note: All claims expressed in this article are solely those of the authors and do not necessarily represent those of their affiliated organizations, or those of the publisher, the editors and the reviewers. Any product that may be evaluated in this article, or claim that may be made by its manufacturer, is not guaranteed or endorsed by the publisher.

Copyright © 2021 von Cräutlein, Helander, Korpelainen, Leinonen, Vázquez de Aldana, Young, Zabalgogeazcoa and Saikkonen. This is an open-access article distributed under the terms of the Creative Commons Attribution License (CC BY). The use, distribution or reproduction in other forums is permitted, provided the original author(s) and the copyright owner(s) are credited and that the original publication in this journal is cited, in accordance with accepted academic practice. No use, distribution or reproduction is permitted which does not comply with these terms.