





Citation: Blomqvist S, Alexanderson K, Vahtera J, Westerlund H, Magnusson Hanson LL (2018) Downsizing and purchases of psychotropic drugs: A longitudinal study of stayers, changers and unemployed. PLoS ONE 13(8): e0203433. https://doi.org/10.1371/journal.pone.0203433

**Editor:** Jun Shigemura, National Defense Medical College, JAPAN

Received: May 19, 2017

Accepted: August 21, 2018

Published: August 30, 2018

Copyright: © 2018 Blomqvist et al. This is an open access article distributed under the terms of the Creative Commons Attribution License, which permits unrestricted use, distribution, and reproduction in any medium, provided the original author and source are credited.

Data Availability Statement: The data used in this study is administered by the Division of Insurance Medicine, Karolinska Institutet. These data cannot be made publically available due to privacy regulations. According to the General Data Protection Regulation, the Swedish law SFS 2018:218, the Swedish Data Protection Act, the Swedish Ethical Review Act, and the Public Access to Information and Secrecy Act, these type of sensitive data can only be made available for specific purposes, including research, that meets the criteria for access to this type of sensitive and

RESEARCH ARTICLE

# Downsizing and purchases of psychotropic drugs: A longitudinal study of stayers, changers and unemployed

Sandra Blomqvist<sup>1</sup>\*, Kristina Alexanderson<sup>2</sup>, Jussi Vahtera<sup>3</sup>, Hugo Westerlund<sup>1</sup>, Linda L. Magnusson Hanson<sup>1</sup>

- 1 Stress Research Institute, Stockholm University, Stockholm, Sweden, 2 Department of Clinical Neuroscience, Karolinska Institute, Stockholm, Sweden, 3 Department of Public Health, University of Turku, Turku, Finland
- \* sandra.blomqvist@su.se

# **Abstract**

# **Background**

The evidence is insufficient regarding the association between organizational downsizing and employee mental health. Our aim was to analyze trajectories of prescribed sedatives and anxiolytics with a sufficiently long follow-up time to capture anticipation, implementation and adaption to a downsizing event among stayers, changers and those who become unemployed compared to unexposed employees.

#### Method

Swedish residents aged 20–54 years in 2007, with stable employment between 2004 and 2007, were followed between 2005 and 2013 (n = 2,305,795). Employment at a workplace with staff reductions  $\geq$ 18% between two subsequent years in 2007–2011 (n = 915,461) indicated exposure to, and timing of, downsizing. The unexposed (n = 1,390,334) were randomized into four corresponding sub-cohorts. With generalized estimating equations, we calculated the odds ratios (OR) of purchasing prescribed anxiolytics or sedatives within nine 12-month periods, from four years before to four years after downsizing. In order to investigate whether the groups changed their probability of purchases over time, odds ratios (OR) and their 95% confidence intervals (95% CI) were calculated contrasting the prevalence of purchases during the first and the last 12-month period within four time periods for each exposure group.

## Results

The odds of purchasing anxiolytics increased more for stayers (OR 1.03, 95% CI 1.01–1.06) and unemployed (OR 1.08, 95% CI 1.03–1.14) compared to unexposed before downsizing, and purchases continued to increase after downsizing for stayers. Among those without previous sickness absence, stayers increased their purchases of anxiolytics from the year before the event up to four years after the event. Trajectories for sedatives were similar but less pronounced.



confidential data as determined by a legal review. The Ethical Review Board as well as Statistics Sweden have made these very sensitive personal microdata available for the project with the strict notion that only researchers of the project work with them and only at the premises of the Division of Insurance Medicine at Karolinska Institutet. Readers may contact Professor Kristina Alexanderson (kristina.alexanderson@ki.se) regarding the data administrated by the Division of Insurance Medicine, Karolinska Institutet, included analyses conducted for this study. Data from the Longitudinal integration database for health insurance and labor market studies (LISA) and the Dynamics on Enterprises and Establishments (DEE) can be directly requested from Statistics Sweden (microdata.individ@scb.se), and data from the Prescribed Drug Register can be requested from The National Board of Health and Welfare (registerservice@socialstyrelsen.se) in Sweden for researchers who meet the criteria for access to confidential data.

Funding: The study was funded by the Swedish Research Council for Health, Working Life and Welfare recieved by the Stockholm Stress Center [grant number 2009-1758] (http://forte.se/en/). The funder had no role in study design, data collection and analysis, decision to publish, or preparation of the manuscript.

**Competing interests:** The authors declare that no competing interset exist.

### Conclusion

This study indicates that being exposed to downsizing is associated with increased use of sedatives and anxiolytics, especially before the event, if the employee stays in the organization or becomes unemployed.

#### Introduction

Downsizings has become a common aspect of working life today, but may be associated with negative health consequences [1]. According to previous research, the negative health consequences of downsizing may be attributed to job insecurity [2, 3], and in the case of job loss, loss of income, social support contact with colleagues and/or social status could be the underlying factors of poor health [4, 5]. For those remaining within the organizations increased workload after the downsizing event [6, 7] and guilt over the dismissal of co-workers, are often put forward as explanations [8].

So far, most studies on downsizing and mental health have used self-reported measures on either exposure, outcome or both [2]. To the best of our knowledge only two studies have used more objective measures of downsizing and mental health comparing survivors and those who lost or left their job to unexposed workers [9, 10]. A Finish study on municipal employees [9] found that men who lost/left their jobs and men and women who stayed in an organization after downsizing had higher rates of purchasing psychotropic drugs compared to the unexposed. In our own previous work, we found that the odds of purchasing prescribed antidepressants increased more during and after the downsizing for exposed workers without prior health problems than for unexposed workers [10]. People with prior health problems and unemployment following downsizing increased their purchases of antidepressants before the event. This indicates that it is imperative to study people's health across a relatively long time window and account for possible health selection. Still, the evidence is insufficient regarding the association between organizational downsizing and employee mental health due to cross sectional designs and the large heterogeneity of measures, sample and designs in previous studies [11]. Findings have been inconclusive, especially for survivors [5, 9, 12]. In the previous research there has also been a strong focus on depression while less is known about how downsizing affect other mental health problems such as anxiety or sleep disturbances.

Within this prospective register-based cohort study we aimed to analyze trajectories of prescribed sedatives and anxiolytics for employees exposed to downsizing, i.e. stayers, changers and those who become unemployed after downsizing, compared to unexposed employees. Because anxiety and sleeping problems have been found to precede the onset of depression [13–16], we hypothesized that downsizing may increase purchases of anxiolytics and sedatives in an earlier stage than in purchases of antidepressants. We first aimed to examine whether downsizing increases purchases of sedatives and anxiolytic drugs and second, given that they already purchased these types of drugs during the study period we aimed to examine whether downsizing was associated with increased numbers of purchases of these drugs, which may indicate an increased severity of symptoms.

#### Methods

# Study population

The study population was drawn from the Longitudinal integration database for health insurance and labor market studies (LISA), administered by Statistics Sweden, including all people



aged 16 to 64 years and living in Sweden on December 31, 2004 (n = 5,750,279). Our analytical sample contained those who lived in Sweden between 31 December 2004 and 31 December 2013, were gainfully employed (i.e., with income from work above a specific amount) each year between 2004 and 2007, employed according to their primary occupation the year before they were exposed to downsizing and aged 20 to 54 years in 2007, i.e. those who had entered the labor market and were not about to retire. Information from the Swedish National Prescribed Drug Register and Statistics on Dynamics of Enterprises and Establishments (DEE) was obtained by linkage through the Swedish personal identity number but deidentified by Statistics Sweden before delivery of data and used to determine exposure to downsizing. People working in an establishment that was not registered in DEE, were excluded. Those who had been exposed to a downsizing event between November 2006 and November 2007, the year before our period of interest, were excluded to enable us to study new downsizing events. This resulted in a total analytic sample of 2,305,795 individuals, for details see Fig 1. The study has received ethical approval from the Regional Ethical Review Board of Stockholm.

# **Exposure**

The Statistics on Dynamics of Enterprises and Establishments (DEE) register provides information on structural changes within establishments and organizations. Through information

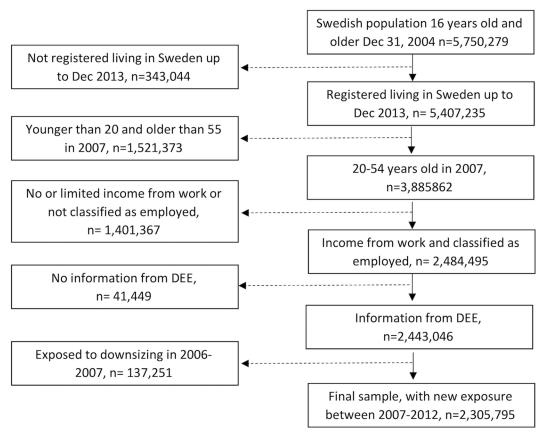


Fig 1. Flow chart of study sample, based on information from the Longitudinal integration database for health insurance and labor market studies (LISA) and Statistics on Dynamics of Enterprises and Establishments (DEE).

https://doi.org/10.1371/journal.pone.0203433.g001



from the LISA register on main employer, collected annually on 30 November, it was possible to link persons to the DEE register and to assess if a person had been employed at a workplace that went through a major downsizing. In accordance with the most commonly used definition, we classified employees as exposed to major downsizing if they worked at an establishment that reduced their staff by  $\geq$ 18% between November 2007 and Nov 2008, Nov 2008 and Nov 2009, Nov 2009 and Nov 2010, or Nov 2010 and Nov 2011, respectively [1, 5, 10]. Only new events were examined i.e. exposure in one 12-month period without exposure in the previous one. Those unexposed to downsizing (n = 1 390 334) were randomly assigned to a cohort with a 12-month period used as unexposed reference and follow-up matching the periods above, to get a suitable comparison group. Employees in the unexposed group had equal probability of being assigned one of the four sub-cohorts.

Those exposed to downsizing were grouped into three categories, depending on their employment situation after the downsizing. Those, who in earlier literature have been referred to as survivors in the literature were divided into two groups; 1) "stayers", consisting of those who stayed in the same organization the year after the downsizing and 2) "changers", containing those who remained employed but changed organization after the downsizing. Those who at the end of the year of downsizing were not gainfully employed or had received more than 180 days with unemployment benefits was categorized as "unemployed".

#### Outcome

In this study, purchases of prescribed anxiolytics and sedatives were used as outcomes. Information on drugs was obtained from the Swedish National Prescribed Drug Register covering November 2005 to November 2013. All prescriptions coded N05B (anxiolytics) and N05C (hypnotics and sedatives) according to the Anatomical Therapeutic Chemical classification were extracted from the register with information about date the prescription was filled. This information was used to identify all 12-months periods that a person had purchased prescribed anxiolytics (yes/no) or sedatives (yes/no) during a 9-year time window. We centered the data around the 12-month period a person was exposed to downsizing (year 0) and used available data on annual purchases of prescribed sedatives and anxiolytics from four years before to four years after a downsizing event. These variables were used to investigate if exposure to downsizing increased the likelihood of purchasing sedatives and anxiolytics. The annual numbers of purchases of anxiolytics and sedatives were studied among the users, i.e. those who at any point during our study period had bought anxiolytics or sedatives, to assess the association between downsizing and the amount of purchases.

#### **Covariates**

Annual information on sociodemographic factors that are plausibly associated with downsizing and mental health was retrieved from the LISA register between 2004 and 2013. We controlled for sex, age, educational level, type of living region and family situation. Men and women tend to work in different sectors that might be associated with different working conditions [17] and gender differences have been observed for depressive symptoms [18]. Furthermore, worrying about losing your job seem to have more detrimental consequences among older employees compared to younger employees [19], and purchases of psychotropic drugs increase with age [20]. Age was categorized into 20–34, 35–49 and 50–59 years, in order to further test for interaction. Low socioeconomic position is associated with higher prevalence of common mental disorders [21] and unemployment is more common among low educated [22]. Educational level was therefore used and categorized into groups: (1) Primary education,



(2) Secondary education, (3) Post-secondary education <3 years and (4) Post-secondary education  $\geq$ 3 years. Regional differences have been observed in mental health [23] and the consequences of unemployment might be somewhat different in rural areas where new job opportunities often are more limited compared to in bigger cities. Type of living region was coded into three categories depending on the size and density of the population in the municipality where the person lived: (1) Big cities (metropolitan areas, with > 90 000 inhabitants within a 30 km radius from the largest municipality center), (2) medium-sized cities (areas with 27 000 to 90 000 inhabitants within a 30 km radius from the largest municipality center and (3) small cities/villages (areas with <27 000 inhabitants within a 30 km radius from the largest municipality center). Social support has been regarded as a protective factor for both depression and negative health consequences of unemployment [24], while having children may introduce a work to family conflict affecting mental health negatively [25]. Family situation was divided into four different categories: (1) Living with a partner (married, registered partner, or cohabiting) and children, (2) Living with a partner but without children at home, (3) Living with children only and (4) Living alone. We also obtained information about the participants' pre-downsizing sickness absence history. In Sweden, an employee is generally entitled to sickness benefit from the Social Insurance Agency after 14 days with sick pay paid by the employer. We defined previous sickness absence history as one day with sickness benefit or disability pension during the two years before a downsizing event (meaning at least 15 days of sickness absence).

# Data analysis

To examine the annual prevalence of people with purchases of prescribed sedatives and anxiolytics in the 9-year time window, we applied repeated-measures logistic regression using generalized estimating equations (GEE), which takes into account the intra-individual correlation between measurements. The trajectories were based on 9 observations per person and missing information was handled through full information maximum likelihood. In order to determine which correlation structure described the intra-individual correlation the best, Quasi-likelihood under the independence model criterion from analyses with different correlation structures were compared [26]. The autoregressive correlation structure showed the lowest value and was thus chosen. In order to study the changes in the amount of annual purchases of prescribed sedatives and anxiolytics, we applied repeated-measures Poisson regression analysis with generalized estimating equations estimation. In all analyses, trajectories were derived separately for the four groups.

After examination of the time trends, the 9-year time window was divided into four distinct periods: "early pre-downsizing" (years -4 and -3), "late pre-downsizing" (-3 to -1), "peri-downsizing" (-1 to +1) and "post-downsizing" (+1 to +4). In order to investigate whether the groups changed their probabilities of purchases over time, odds ratios (OR) and their 95% confidence intervals (95% CI) were calculated contrasting prevalence of purchases during the first and the last 12-month period in each of the four time periods for each exposure group. Crude analyses, only adjusted for calendar time, were followed by analyses controlling for sociodemographic factors and previous sickness absence, added to the model as main effects. We further tested for differences in time trends between the exposed groups and the unexposed group within the four periods.

We stratified the results by sex and age groups, respectively, to test for differences between men and women and across the age groups. Finally, in order to account for a health selection effect we stratified our sample by pre-downsizing sickness absence and conducted the analyses separately for employees with and without a previous sickness absence.



# **Results**

Within this population-based Swedish cohort study of 2,305,795 employees, 915,461 individuals (40%) were defined as exposed to downsizing. The majority of them were still employed at the same workplace the year after the event (Table 1). Among leavers, 85% became unemployed while the rest changed their workplace. Compared to the other groups, the unemployed were generally younger, lower educated, more often living alone and had more often had a previous sickness absence history.

As shown in Table 1, purchases of psychotropic drugs and socio-demographic factors did not differ much between unexposed, stayers and changers. About 12% of them bought any prescribed anxiolytics during the studied period and the average person made less than 1 purchases across the nine 12-month periods. Among the unemployed however, 20% bought anxiolytics and the average person made almost 2 purchases. Purchases of sedatives were slightly more common than anxiolytics in all groups, but the same pattern was found when comparing prevalence across different groups.

# Purchases of prescribed psychotropic drugs in relation to a downsizing event

Fig 2 presents trajectories of the estimated prevalence of purchasing prescribed anxiolytics in the 9-year time window, adjusted for calendar year, socio-demographic factors and previous

**Table 1. Descriptive statistics by employment status following from downsizing.** Sociodemographic factors from the year before the downsizing event and proportion of people with purchases of sedatives and anxiolytics across the studied period and average number of purchases made.

Employment status after major downsizing	Unemployed		Stayer		Changer		Not exposed	
	n	%(sd)	n	%(sd)	n	%(sd)	n	%(sd)
	82,518		818,810		14,133		1,390,334	
Purchased any sedatives		20.3		13.2		12.9		14.2
Purchased any anxiolytics		19.6		12.2		11.8		12.5
Average number of purchases for sedatives	2.8	(14.8)	1.2	(8.1)	1.1	(6.9)	1.4	(9.3)
Average number of purchases for anxiolytic	1.8	(11.0)	0.7	(5.7)	0.6	(4.6)	0.8	(6.4)
Men	42,870	52.0	438,133	53.5	8,000	56.6	715,967	51.5
Women	39,648	48.1	380,677	46.5	6,133	43.4	674,367	48.5
20-34	27,127	32.9	214,324	26.2	3,708	26.2	290,412	20.9
35–49	38,151	46.2	433,260	52.9	7,513	53.2	752,886	54.2
50-59	17,239	20.9	171,226	20.9	2,912	20.6	347,036	25.0
Primary education	13,501	16.4	81,269	9.9	1,288	9.1	124,000	8.9
Secondary education	51,899	63.1	450,876	55.1	7,212	51.1	675,064	48.6
Post-secondary education <3 years	5,134	6.2	56,592	6.9	920	6.5	96,678	7.0
Post-secondary education ≥ 3 years	11,759	14.3	229,013	28.0	4,697	33.3	492,926	35.5
Living with partner. children at home	6,484	7.9	68,783	8.4	1,238	8.8	131,237	9.4
Living with partner. no children at home	34,753	42.1	443,054	54.1	7,633	54.0	770,701	55.4
Living only with children at home	9,801	11.9	75,098	9.2	1,196	8.5	124,605	9.0
Living alone	31,480	38.2	231,875	28.3	4,066	28.8	363,789	26.2
Living in big city	24,035	29.1	302,087	36.9	5,798	41.0	535,327	38.5
Living in medium-sized city	30,638	37.1	284,979	34.8	4,681	33.1	492,457	35.4
Living small city/village	27,845	33.7	231,744	28.3	3,654	25.9	362,550	26.1
Sick leave previous 2 years	24,419	29.6	132,638	16.2	2,092	14.8	228,875	16.5
Disability pension previous 2 years	6,033	7.3	12,423	1.5	171	1.2	31,491	2.3

https://doi.org/10.1371/journal.pone.0203433.t001

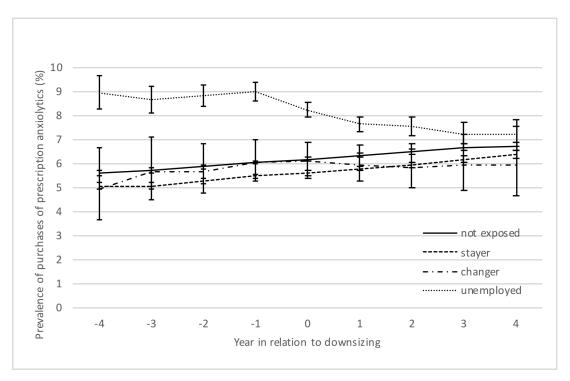


Fig 2. Prevalence of purchased prescribed anxiolytics by employment status (%). Adjusted for sociodemographic factors and previous sickness absence history, with 95% CI.

sickness absence. Stayers, changers and non-exposed had a lower prevalence and a relatively stable pattern compared to the unemployed. However, when contrasting the odds of purchases of prescribed anxiolytics over time within groups, stayers appeared to have an increasing prevalence in the late pre-, peri- and post-downsizing phase (OR 1.03, 95% CI 1.01, 1.06), see Table 2. The trend was also more pronounced than for unexposed in the late pre- and post-downsizing phase. The \* sign in Table 2 indicates when test result displayed significant trend difference between exposed and unexposed employees. Although the unemployed had a higher prevalence of purchasing prescribed anxiolytics across the whole period, they had a declining trend. However, the decrease seemed to be interrupted by the downsizing event as the prevalence increased with about 8% (OR 1.08, 95% CI 1.03, 1.14) during the late pre-downsizing period and then continued to decrease again (OR 0.84, 95% CI 0.80, 0.88) in the peri-downsizing period, which was different from that pattern among unexposed. No clear trend was evident for the changers. The same analyses were performed for sedatives, showing similar patterns but less pronounced (Fig 3).

The average number of purchases of anxiolytics among users, <u>S1 Fig</u>, was higher for unemployed compared to the unexposed during the late pre downsizing period, when adjusted for demographics and previous sickness absence. The stayers continued to increase their number of purchases in the peri- (OR.1.09, 95% CI 1.05, 1.13) and the post-downsizing period (OR 1.11, 95% CI 1.06, 1.16). A similar pattern was observed for stayers and unemployed when looking at the number of purchased sedatives, see <u>S2 Fig</u>.

Stratified analysis were performed by sex, showing similar patterns for all psychotropic drugs for men and women (data not shown). Further, we stratified the analysis by age group yielding similar patterns across age groups and drug type.



Table 2. Odds ratios (OR) for purchases of prescription anxiolytics and sedatives and their 95% confidence interval (CI) in relation to a downsizing event, comparing changes over time within groups. Any statistically significant differences between exposed and not exposed are expressed with <sup>a</sup>.

	Early pre-downsizing '-3 to -4' <sup>d</sup>		Late pre-downsizing '-1 to -3'e			lownsizing to +1'f	Post-downsizing '+4 to +1'g	
	OR	95% CI	OR	95% CI	OR	95% CI	OR	95% CI
Anxiolytics								
Crude <sup>b</sup> :								
Not exposed	1.00	0.98, 1.01	1.00	0.99, 1.02	1.02	1.00, 1.03	0.99	0.98, 1.01
Unemployed	0.92	0.87, 0.97	1.04	0.99, 1.10	0.81	0.77, 0.85	0.86	0.81, 0.92
Stayer	1.00	0.97, 1.02	1.02	1.00, 1.05	1.02	1.00, 1.05	1.01	0.99, 1.04
Changer	0.95	0.79, 1.15	1.01	0.83, 1.23	1.00	0.84, 1.20	1.07	0.86, 1.32
Adjusted <sup>c</sup> :								
Not exposed	1.00	0.98, 1.01	1.01	0.99, 1.02	1.02	1.00, 1.03	0.99	0.98, 1.01
Unemployed	0.94	0.90, 1.00	1.08 <sup>a</sup>	1.03, 1.14	$0.84^{a}$	0.80, 0.88	0.91	0.85, 0.97
Stayer	1.01	0.99, 1.03	1.03 <sup>a</sup>	1.01, 1.06	1.03	1.01, 1.06	1.03 <sup>a</sup>	1.01, 1.06
Changer	0.97	0.80, 1.18	1.00	0.82, 1.22	1.00	0.84, 1.20	1.07	0.86, 1.34
Sedatives								
<u>Crude</u> <sup>b</sup> :								
Not exposed	0.99	0.98, 1.00	1.01	1.00, 1.02	1.00	0.99, 1.01	0.99	0.98, 1.01
Unemployed	0.92	0.88, 0.96	0.96	0.91, 1.00	0.79	0.76, 0.82	0.84	0.79, 0.89
Stayer	0.97	0.95, 0.98	1.02	1.00, 1.04	1.00	0.98, 1.02	1.01	0.99, 1.03
Changer	1.11	0.95, 1.30	1.07	0.91, 1.27	0.98	0.84, 1.14	0.98	0.81, 1.19
Adjusted <sup>c</sup> :								
Not exposed	1.02	1.00, 1.03	1.06	1.05, 1.07	1.05	1.03, 1.06	1.06	1.04, 1.08
Unemployed	0.97	0.93, 1.01	1.04	0.99, 1.09	0.85 <sup>a</sup>	0.81, 0.89	0.95	0.89, 1.00
Stayer	1.00	0.98, 1.02	1.08 <sup>a</sup>	1.06, 1.10	1.06	1.04, 1.08	1.10 <sup>a</sup>	1.08, 1.13
Changer	1.14	0.97, 1.33	1.08	0.91, 1.27	0.98	0.84, 1.15	1.00	0.82, 1.21

<sup>&</sup>lt;sup>a</sup> Is used as an indication for a period where the exposed group differ from the unexposed according to contrasting odds ratio test

# Purchases of prescribed psychotropic drugs in relation to a downsizing event taking previous sickness absence into account

In Table 3, results from adjusted analysis are presented, stratified by previous sickness absence. All groups with previous sickness absence increased their prevalence of purchases of anxiolytics before the event, see Fig 4. However, stayers (OR 1.25, 95% CI 1.17, 1.34) and unemployed (OR 1.25, 95% CI 1.21, 1.30) increased their purchases late pre downsizing more than the non-exposed (OR. 1.18 95% CI 1.15, 1.21). During the peri-downsizing period, changers and unemployed decreased their prevalence of purchasing anxiolytics compared to the unexposed. Although the changers increased their odds of any purchases and average number of purchases of anxiolytics during the pre-downsizing period, see Fig 4 and S3 Fig, this increase did not differ from the unexposed. The amount of purchases of anxiolytics among changers did on the other hand decrease more after the event than among unexposed.

<sup>&</sup>lt;sup>b</sup> Crude model, only adjusted for calendar year

<sup>&</sup>lt;sup>c</sup> Adjusted model, adjustment for calendar year, sociodemographic factors and previous sickness absence

<sup>&</sup>lt;sup>d</sup> The prevalence at time -3 is compared to prevalence at time -4 before downsizing

<sup>&</sup>lt;sup>e</sup> The prevalence at time -1 is compared to prevalence at time -3 before downsizing

<sup>&</sup>lt;sup>f</sup> The prevalence at time +1 after downsizing is compared to prevalence at time -1 before downsizing

g The prevalence at time +4 is compared to prevalence at time +1 after downsizing

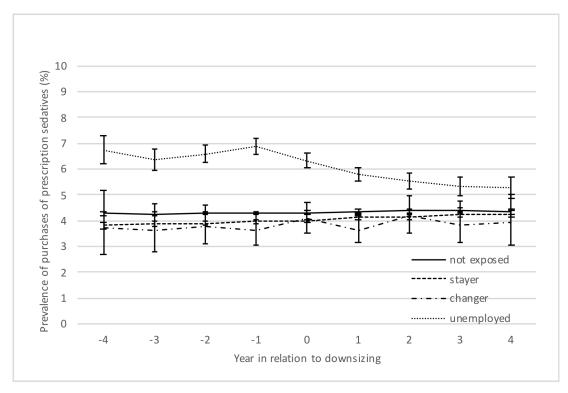


Fig 3. Prevalence of purchased prescribed sedatives by employment status (%). Adjusted for sociodemographic factors and previous sickness absence history, with 95% CI.

Looking at the corresponding figures for people without previous sickness absence (Fig 5 and S4 Fig), all groups had a lower prevalence of purchasing prescribed anxiolytics before the event followed by a slight increase from one year before the event and onwards. However, stayers increased their odds of purchasing prescribed anxiolytics somewhat more than the unexposed from one year before the event up to four years after while changes among unemployed and changers did not differ from that of unexposed according to the contrast test.

A similar pattern was observed when studying purchases of sedatives among people with and without previous sickness absence, see <u>S5</u>, <u>S6</u>, <u>S7</u> and <u>S8</u> Figs.

#### **Discussion**

We found a significant, albeit weak association between exposure to downsizing and increased prevalence of anxiolytic and sedative drugs among stayers and unemployed. The pattern was especially prominent for anxiolytics. Furthermore, the results indicated that the use of these psychotropic drugs increased most during the time before the downsizing.

The different time trends in purchases of psychotropic drugs between exposed and unexposed employees, during certain phases, indicated that downsizing might infer treatment of mental health problems. Our findings are in accordance with previous studies showing that the anticipation phase before job change or unemployment has detrimental health effects [27–29]. This phase might be characterized by high levels of uncertainty about the future causing stress reactions, poor self-rated health, poor psychological wellbeing and emotional exhaustion [28, 30–32]. In addition, previous studies have shown that the time before an event is



Table 3. Odds ratios (OR) for purchases of prescription anxiolytics and sedatives and their 95% confidence interval (CI) in relation to the downsizing event, comparing changes over time within groups. Any statistically significant differences between exposed and not exposed are expressed with <sup>a</sup> All analysis are stratified by previous sickness absence.

	Early pre-downsizing '-3 vs -4'c		Late pre-downsizing		Peri-downsizing '+1 vs -1'e		Post-downsizing '+4 vs +1'f		'+4 vs -1'g
	OR	95% CI	OR	95% CI	OR	95% CI	OR	95% CI	
Anxiolytics <sup>b)</sup>									
Previous sickness history									
Not exposed	1.09	1.07, 1.12	1.18	1.15, 1.21	0.80	0.78, 0.82	0.94	0.91, 0.96	
Unemployed	1.05	0.98, 1.12	1.25 <sup>a</sup>	1.17, 1.34	0.73 <sup>a</sup>	0.69, 0.78	0.93	0.85, 1.01	
Stayer	1.11	1.07, 1.15	1.25 <sup>a</sup>	1.21, 1.30	0.80	0.78, 0.83	0.98	0.94, 1.02	
Changer	1.08	0.79, 1.48	1.24	0.90, 1.70	0.61 <sup>a</sup>	0.45, 0.82	1.07	0.72, 1.58	
NO prev sickness history									
Not exposed	0.93	0.91, 0.95	0.87	0.85, 0.88	1.25	1.22, 1.27	1.04	1.02, 1.07	
Unemployed	0.80 <sup>a</sup>	0.74, 0.88	0.81	0.73, 0.88	1.09	1.00, 1.18	0.89	0.81, 0.99	
Stayer	0.95	0.92, 0.98	0.88	0.85, 0.90	1.24	1.21, 1.28	1.07	1.04, 1.11	
Changer	0.91	0.71, 1.16	0.84	0.65, 1.08	1.38	1.09, 1.73	1.11	0.85, 1.44	
Sedatives b)									
Previous sickness history									
Not exposed	1.11	1.09, 1.12	1.24	1.21, 1.26	0.85	0.84, 0.87	0.99	0.97, 1.02	
Unemployed	1.04	0.99, 1.10	1.21 <sup>a</sup>	1.14, 1.28	$0.78^{a}$	0.74, 0.82	0.92 <sup>a</sup>	0.85, 0.99	
Stayer	1.10	1.07, 1.13	1.32 <sup>a</sup>	1.28, 1.36	0.83	0.81, 0.86	1.03	1.00, 1.07	
Changer	1.27	0.96, 1.68	1.38	1.06, 1.81	0.73	0.58, 0.93	0.94	0.67, 1.30	
NO prev sickness history									
Not exposed	0.95	0.94, 0.97	0.93	0.91, 0.94	1.22	1.20, 1.24	0.11	1.09, 1.13	
Unemployed	0.85	0.79, 0.91	0.76	0.70, 0.82	1.00 <sup>a</sup>	0.92, 1.08	1.00	0.91, 1.10	
Stayer	0.94	0.92, 0.96	0.91	0.89, 0.94	1.25	1.22, 1.28	1.16	1.13, 1.19	
Changer	1.07	0.88, 1.29	0.89	0.71, 1.10	1.20	0.98, 1.47	1.04	0.82, 1.33	

<sup>&</sup>lt;sup>a</sup> Is used as an indication for a period where the exposed group differ from the unexposed according to contrasting odds ratio test

characterized by poorer perceived work environment in terms of work load and relations to co-workers and managers [3, 31, 33].

While the prevalence of purchasing psychotropic drugs decreased among the unemployed it increased among those who stayed within the organization after a downsizing. This could be a result of an increased work load [31], and feelings of guilt over colleagues who were laid off [8]. Downsizing may also infer a pressure to modify jobs in ways that lead to lowered skill discretion, decreased decision authority and participation in decision making, and reduced work predictability [34]. The decreasing pattern among the unemployed from the peri-downsizing period and onwards might reflect a situation characterized by relief from the major stressor of uncertainty [35]. It might also reflect less need for sedatives and anxiolytics in order to cope and perform at work.

<sup>&</sup>lt;sup>b</sup> Adjusted model, adjustment for calendar year, sociodemographic factors and previous sickness absence

<sup>&</sup>lt;sup>c</sup> The prevalence at time -3 is compared to prevalence at time -4 before downsizing

<sup>&</sup>lt;sup>d</sup> The prevalence at time -1 is compared to prevalence at time -3 before downsizing

e The prevalence at time +1 after downsizing is compared to prevalence at time -1 before downsizing

f The prevalence at time +4 is compared to prevalence at time +1 after downsizing

g The prevalence at time +4 after downsizing is compared to prevalence at time -1 before downsizing



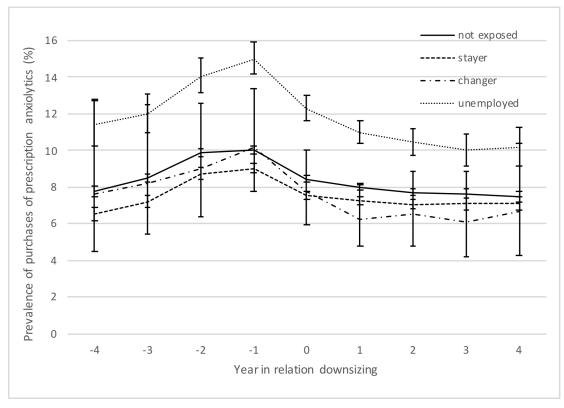


Fig 4. Prevalence of purchased prescribed anxiolytics among people with a previous sickness absence history. Adjusted for sociodemographic factors and with 95% CI.

Our study suggests that increases in the usage of anxiolytics and sedatives occur earlier in relation to downsizing compared with antidepressants [10], supporting the assumption that downsizing may be associated with symptoms of anxiety and poor sleep earlier than symptoms of depression.

In order to address the possibility that the results were explained by health selection we stratified our sample by previous sickness absence. Bernstrom [36] studied whether stages of job change could be reflected in sickness absence and found that two years before leaving an organization the odds of sickness absence increased and then dropped again when the subjects entered a new organization. Our results on psychotropic drugs show a similar pattern, suggesting that the period before leaving one's job is the most detrimental in terms of feelings of anxiety and sleeping problems. After stratification by sickness absence during the two years before the event the stayers and the unemployed still had a higher prevalence of purchasing anxiolytics compared to the unexposed group during the years before the event. Among those without previous sickness absence, stayers increased their prevalence during the peri- and post-downsizing period compared to the unexposed group. Thus even when taking previous sickness absence into account, being exposed to a downsizing was associated with a higher prevalence of purchasing anxiolytics compared to not being exposed.

# Strengths and limitations

This study is based on a total population of employed Swedes with virtually no missing data, thus the sample is highly representative of the Swedish work force. The Swedish National

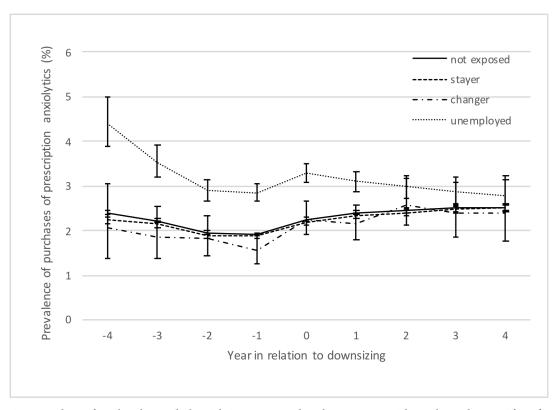


Fig 5. Prevalence of purchased prescribed anxiolytics among people without a previous sickness absence history. Adjusted for sociodemographic factors and with 95% CI.

Prescribed Drug Register contains information on all prescribed drugs dispensed at a Swedish pharmacy and thus has a good coverage of purchases of the drugs in focus in the present study. Information on redeemed prescribed sedatives and anxiolytics from several years before and after exposure to downsizing were utilized, making it possible to capture changes within different phases of the downsizing process. By examining different types of drugs this study can also contribute to a better understanding of potential short- and long-term effects of downsizing.

Due to the long period with available data we were able to utilize exposure to downsizing occurring in four different 12-month periods, making the results less sensitive to conditions of the labor market in one specific year. Hence, the associations between downsizing and purchases of psychotropic drugs are not likely to be influenced solely by the recession in 2008, although more major downsizing events occurred shortly after the economic downturn. Furthermore, dividing the exposed group into different categories based on their employment situation the year after downsizing made it possible to investigate the heterogeneity in purchases among different exposed groups. Since information on exposure and outcome is based on register data, this study should furthermore not be influenced by e.g., recall bias and common method bias.

However, using only register based information on downsizing infers a risk of misclassification. From the Statistics on Dynamics of Enterprises and Establishments register we only know if a workplace reduced their staff or not between two subsequent years but not whether the person we defined as being exposed to downsizing was directly affected by staff reductions at that workplace. The downsizing could have been restricted to specific units at the workplace. On the contrary there might be people who have been classified as non-exposed although they



might work in a unit heavily targeted with major staff reductions. Employees classified as unexposed could also have been exposed to minor downsizing. This type of misclassification would result in an underestimation of any effect of downsizing on mental health.

Regarding purchases of prescribed sedatives and anxiolytics, a couple of limitations are worth noting. Studying the number of purchases made is somewhat crude as it does not capture the variation in dose-levels, meaning that differences in defined daily dosages are not detected. However, results regarding the number of purchases per person did not differ much from the trends of any purchases made and the problem of non-adherence would persist even if a more detailed measure was applied. However, the people captured in this study might be what Last and Adelaide call the tip of the iceberg [37]. Not all people with sleep disorders or anxiety will seek health care and not all prescribed medication will be redeemed. We also know that health care utilization in relation to need varies between socioeconomic groups [38], and gender differences in reporting and handling mental disorders has been observed [39, 40]. However, health care in Sweden is largely tax-funded providing relatively equal access to health-care services irrespective of employment status.

## Conclusion

To conclude, this study supports an association between downsizing and purchases of prescribed psychotropic drugs; an increase was seen among those who stayed in the organization and those who became unemployed. The association was more prominent before the event but the stayers continued to increase their purchases also after the event. The results imply that the anticipation-phase is a stressful time in the downsizing process for the exposed employees. Furthermore, when studying those without a previous sickness absence history, stayers still increased their purchases on anxiolytics from the year before the downsizing event to four years after, more than the unexposed group.

# **Supporting information**

S1 Fig. Average number of purchases on prescribed anxiolytics, with 95% CI by employment status. Adjusted for sociodemographic factors and previous sickness absence history. (DOCX)

S2 Fig. Average number of purchases on prescribed sedatives, with 95% CI by employment status. Adjusted for sociodemographic factors and previous sickness absence history. (DOCX)

S3 Fig. Average number of purchases on prescribed anxiolytics with 95% CI by employment status. Adjusted for sociodemographic factors among employees with a previous sickness absence history.

(DOCX)

**S4 Fig. Average number of purchases on prescribed anxiolytics with 95% CI by employment status.** Adjusted for sociodemographic factors among employees without a previous sickness absence history.

(DOCX)

S5 Fig. Prevalence of purchased prescribed sedatives, with 95% CI by employment status. Adjusted for sociodemographic factors among employees with a previous sickness absence history.

(DOCX)



S6 Fig. Average number of purchases on prescribed sedatives with 95% CI by employment status. Adjusted for sociodemographic factors among employees with a previous sickness absence history.

(DOCX)

S7 Fig. Prevalence of purchased prescribed sedatives, with 95% CI by employment status. Adjusted for sociodemographic factors among employees without a previous sickness absence history.

(DOCX)

S8 Fig. Average number of purchases on prescribed sedatives with 95% CI by employment status. Adjusted for sociodemographic factors among employees without a previous sickness absence history.

(DOCX)

# **Acknowledgments**

The authors want to thank Jaana Pentti, statistician at the Department of Public Health, University of Turku, for valuable contributions on statistical analysis and coding. We also thank Tatjana von Rosen at the Department of Statistics, Stockholm University, for her comments on data management and coding of key variables. The authors are grateful to the Swedish Research Council for Health, Working Life and Welfare (FORTE) and colleagues at the Stress Research Institute and Division of Insurance Medicine at Karolinska Institute for enabling this work.

#### **Author Contributions**

**Conceptualization:** Sandra Blomqvist, Kristina Alexanderson, Jussi Vahtera, Hugo Westerlund, Linda L. Magnusson Hanson.

Data curation: Sandra Blomqvist, Kristina Alexanderson.

**Formal analysis:** Sandra Blomqvist, Jussi Vahtera, Hugo Westerlund, Linda L. Magnusson Hanson.

Funding acquisition: Hugo Westerlund, Linda L. Magnusson Hanson.

Investigation: Sandra Blomqvist, Kristina Alexanderson, Linda L. Magnusson Hanson.

Methodology: Sandra Blomqvist, Linda L. Magnusson Hanson.

Project administration: Sandra Blomqvist, Linda L. Magnusson Hanson.

Resources: Kristina Alexanderson.

Software: Sandra Blomqvist, Jussi Vahtera, Hugo Westerlund, Linda L. Magnusson Hanson.

Supervision: Hugo Westerlund, Linda L. Magnusson Hanson.

Validation: Linda L. Magnusson Hanson.

Visualization: Sandra Blomqvist.

Writing - original draft: Sandra Blomqvist, Linda L. Magnusson Hanson.

**Writing – review & editing:** Kristina Alexanderson, Jussi Vahtera, Hugo Westerlund, Linda L. Magnusson Hanson.



# References

- Vahtera J, Kivimaki M, Pentti J. Effect of organisational downsizing on health of employees. Lancet. 1997; 350(9085):1124–8. https://doi.org/10.1016/S0140-6736(97)03216-9 PMID: 9343499.
- Ferrie JE, Westerlund H, Virtanen M, Vahtera J, Kivimaki M. Flexible labor markets and employee health. Scandinavian Journal of Work Environment & Health. 2008:98–110.
- Quinlan M, Bohle P. Overstretched and Unreciprocated Commitment: Reviewing Research on the Occupational Health and Safety Effects of Downsizing and Job Insecurity. International Journal of Health Services. 2009; 39(1):1–44. https://doi.org/10.2190/HS.39.1.a PMID: 19326777
- 4. Brenner MH, Andreeva E, Theorell T, Goldberg M, Westerlund H, Leineweber C, et al. Organizational Downsizing and Depressive Symptoms in the European Recession: The Experience of Workers in France, Hungary, Sweden and the United Kingdom. Plos One. 2014; 9(5).
- Kivimaki M, Vahtera J, Elovainio M, Pentti J, Virtanen M. Human costs of organizational downsizing: comparing health trends between leavers and stayers. Am J Community Psychol. 2003; 32(1–2):57–67. PMID: 14570435.
- **6.** Kivimaki M, Vahtera J, Pentti J, Ferrie JE. Factors underlying the effect of organisational downsizing on health of employees: longitudinal cohort study. BMJ. 2000; 320(7240):971–5. PMID: 10753148.
- Bordia P, Hunt E, Paulsen N, Tourish D, DiFonzo N. Uncertainty during organizational change: Is it all about control? European Journal of Work and Organizational Psychology. 2004; 13(3):345–65.
- 8. Brockner J, Davy J, Carter C. Layoffs, Self-Esteem, and Survivor Guilt: MOtivational, Affective, and Attitudinal Consequences. Organizational Behavior and Human Decission Processes. 1985; 36:229–44.
- Kivimaki M, Honkonen T, Wahlbeck K, Elovainio M, Pentti J, Klaukka T, et al. Organisational downsizing and increased use of psychotropic drugs among employees who remain in employment. J Epidemiol Community Health. 2007; 61(2):154–8. https://doi.org/10.1136/jech.2006.050955 PMID: 17234876.
- Magnusson Hanson L, Westerlund H, Singh Chungkham H, Vahtera J, Sverke M, Alexanderson K. Purchases of Prescription Antidepressants in the Swedish Population in Relation to Major Workplace Downsizing. Epidemiology. 2016; 27(2):257–64. https://doi.org/10.1097/EDE.0000000000000144
   PMID: 26501153
- Bamberger SG, Vinding AL, Larsen A, Nielsen P, Fonager K, Nielsen RN, et al. Impact of organisational change on mental health: a systematic review. Occup Environ Med. 2012; 69(8):592–8. <a href="https://doi.org/10.1136/oemed-2011-100381">https://doi.org/10.1136/oemed-2011-100381</a> Epub 2012 Apr 27. PMID: 22544854.
- Osthus S. Health effects of downsizing survival and job loss in Norway. Soc Sci Med. 2012; 75(5):946–53. https://doi.org/10.1016/j.socscimed.2012.04.036 Epub 2012 May 24. PMID: 22682662.
- Mineka S, Watson D, Clark LA. Comorbidity of anxiety and unipolar mood disorders. Annu Rev Psychol. 1998; 49:377–412. https://doi.org/10.1146/annurev.psych.49.1.377 PMID: 9496627.
- Reiman D, Voderholzer U. Primary insomnia: a risk factor to develop depression? Journal of Affective Disorders. 2003; 76:255–9. PMID: 12943956
- Wittchen H-U, Kessler R, Pfister H, Lieb M. Why do peple with anxiety disorders become depressed? A
  prospective longitudinal community study. Acta Psychiatrica Scandinavia. 2000; 102(406):14–23.
- Baglioni C, Battagliese G, Feige B, Spiegelhalder K, Nissen C, Voderholzer U, et al. Insomnia as a predictor of depression: A meta-analytic evaluation of longitudinal epidemiological studies. Journal of Affective Disorders. 2011; 135(1–3):10–9. https://doi.org/10.1016/j.jad.2011.01.011 PMID: 21300408
- 17. Swedish Work Environment Authority. Kvinnors och m\u00e4ns arbetvillkor-betydelsen av organisatoriska faktorer och psykosocial arbetsmilj\u00f6 f\u00f6r arbets- och h\u00e4lsorelaterade utfall. Women's and Men's Working Conditions- the Importance of Organizational and Psychosocil Factors for Work and Health Related Outcomes. Stockholm Sweden: 2016.
- 18. Theorell T, Hammarstrom A, Gustafsson PE, Magnusson Hanson L, Janlert U, Westerlund H. Job strain and depressive symptoms in men and women: a prospective study of the working population in Sweden. J Epidemiol Community Health. 2014; 68(1):78–82. Epub 2013/09/21. <a href="https://doi.org/10.1136/iech-2012-202294">https://doi.org/10.1136/iech-2012-202294</a> PMID: 24052515.
- Cheng GHL, Chan DKS. Who suffers more from job insecurity? A meta-analytic review. Appl Psychol-Int Rev. 2008; 57(2):272–303. https://doi.org/10.1111/j.1464-0597.2007.00312.x
- Swedish Board of Health and Welfare. Prescribed Drugs Statistics Swedish Board of Health and Welfare2016 [cited 2016]. http://www.socialstyrelsen.se/statistik/statistikdatabas/lakemedel:[
- Laaksonen E, Martikainen P, Lahelma E, Lallukka T, Rahkonen O, Head J, et al. Socioeconomic circumstances and common mental disorders among Finnish and British public sector employees: evidence from the Helsinki Health Study and Whitehall II Study. International Journal of Epidemiology. 2007; 36(4):776–86. https://doi.org/10.1093/ije/dym074 PMID: 17517811



- 22. Statistics Sweden. Unemployment Statistics: Statistics Sweden,. 2016 [cited 2016]. http://www.statistikdatabasen.scb.se/pxweb/sv/ssd/START\_AM\_AM0401\_AMP/NAKUBefUtbNivAr/?rxid=94ec5d3d-1ab1-49b4-9e50-c53c2a61d829].
- Sundquist K, Frank G, Sundquist J. Urbanisation and incidence of psychosis and depression—Followup study of 4.4 million women and men in Sweden. Brit J Psychiat. 2004; 184:293–8. https://doi.org/10. 1192/bjp.184.4.293 PMID: 15056572
- 24. Aslund C, Starrin B, Nilsson KW. Psychosomatic symptoms and low psychological well-being in relation to employment status: the influence of social capital in a large cross-sectional study in Sweden. Int J Equity Health. 2014; 13. https://doi.org/10.1186/1475-9276-13-22 PMID: 24593256
- Allen TD, Herst DE, Bruck CS, Sutton M. Consequences associated with work-to-family conflict: a review and agenda for future research. J Occup Health Psychol. 2000; 5(2):278–308. Epub 2000/04/ 28. PMID: 10784291.
- Pan W. Akaike's Informat ion Criterion in Generalized Estimating Equations. Biometrics. 2001; 57
   (1):120–5. PMID: 11252586
- Brenner SO, Levi L. Long-term unemployment among women in Sweden. Soc Sci Med. 1987; 25 (2):153–61. PMID: 3660005.
- Ferrie JE, Shipley MJ, Marmot MG, Stansfeld S, Smith GD. Health effects of anticipation of job change and non-employment: longitudinal data from the Whitehall II study. BMJ. 1995; 311(7015):1264–9. PMID: 7496235.
- 29. Falkenberg H, Fransson EI, Westerlund H, Head JA. Short- and long-term effects of major organisational change on minor psychiatric disorder and self-rated health: results from the Whitehall II study. Occup Environ Med. 2013; 70(10):688–96. <a href="https://doi.org/10.1136/oemed-2013-101385">https://doi.org/10.1136/oemed-2013-101385</a> Epub 2013 Jun 12. PMID: 23759535.
- Pollard TM. Changes in mental well-being, blood pressure and total cholesterol levels during workplace reorganization: the impact of uncertainty. Work Stress. 2001; 15(1):14–28. <a href="https://doi.org/10.1080/02678370110064609">https://doi.org/10.1080/02678370110064609</a>
- Smollan R. Causes of stress before, during and after organizational change: a qualitative study. Journal
  of Organizational Change Management. 2015; 28(2):301–14.
- Paulsen N, Callan VJ, Grice TA, Rooney D, Gallois C, Jones E, et al. Job uncertainty and personal control during downsizing: A comparison of survivors and victims. Hum Relat. 2005; 58(4):463–96. <a href="https://doi.org/10.1177/0018726705055033">https://doi.org/10.1177/0018726705055033</a>
- Brown C, Arnetz B, Petersson O. Downsizing within a hospital: cutting care or just costs? Social Science & Medicine. 2003; 57(9):1539–46. https://doi.org/10.1016/S0277-9536(02)00556-7
- Kivimaki M, Vahtera J, Pentti J, Thomson L, Griffiths A, Cox T. Downsizing, changes in work, and selfrated health of employees: A 7-year 3-wave panel study. Anxiety Stress Copin. 2001; 14(1):59–73. https://doi.org/10.1080/10615800108248348
- Sverke M, Hellgren J, Näswall K. No Security: A Meta-Analysis and Review of Job Insecurity and Its Consequences. Journal of Occupational Health Psychology. 2002; 7(3):242–64. PMID: 12148956
- Bernstrom VH. The relationship between three stages of job change and long-term sickness absence. Social Science & Medicine. 2013; 98:239–46. https://doi.org/10.1016/j.socscimed.2013.10.001 PMID: 24331904
- Last JM, Adelaide DP. The iceberg: 'completing the clinical picture' in general practice. 1963. Int J Epidemiol. 2013; 42(6):1608–13. https://doi.org/10.1093/ije/dyt113 PMID: 24415602.
- Agerholm J, Bruce D, Ponce de Leon A, Burstrom B. Socioeconomic differences in healthcare utilization, with and without adjustment for need: an example from Stockholm, Sweden. Scand J Public Health. 2013; 41(3):318–25. https://doi.org/10.1177/1403494812473205
   Epub 2013 Feb 13. PMID: 23406653.
- Danielsson U, Johansson EE. Beyond weeping and crying: a gender analysis of expressions of depression. Scand J Prim Health Care. 2005; 23(3):171–7. https://doi.org/10.1080/02813430510031315
   PMID: 16162470.
- 40. Angst J, Gamma A, Gastpar M, Lepine JP, Mendlewicz J, Tylee A. Gender differences in depression— Epidemiological findings from the European DEPRES I and II studies. Eur Arch Psy Clin N. 2002; 252 (5):201–9. https://doi.org/10.1007/s00406-002-0381-6 PMID: 12451460